

## **Billy Wolff Trail at N Street**

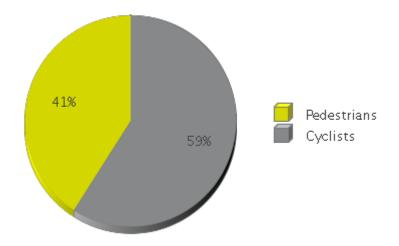
Period Analyzed: Sunday, October 01, 2017 to Tuesday, October 31, 2017







	Total Traffic for the Analyzed Period	Daily Average	Busiest Day of the Week	Distribution	
				IN	OUT
Pedestrians	11,104	358	Sunday	65	35
Cyclists	15,989	516	Wednesday	50	50



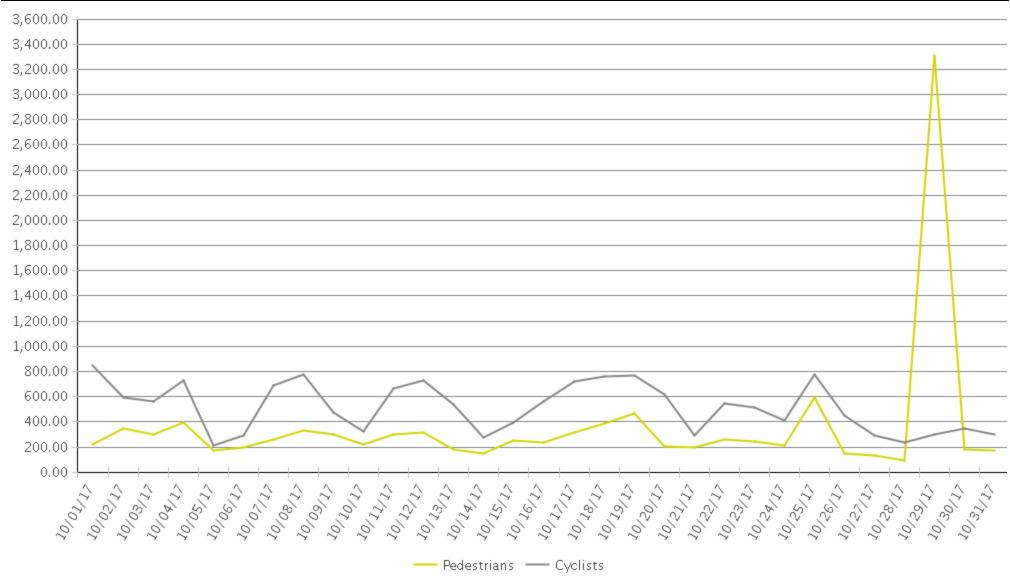
03/21/2018



## Billy Wolff Trail at N Street



Period Analyzed: Sunday, October 01, 2017 to Tuesday, October 31, 2017

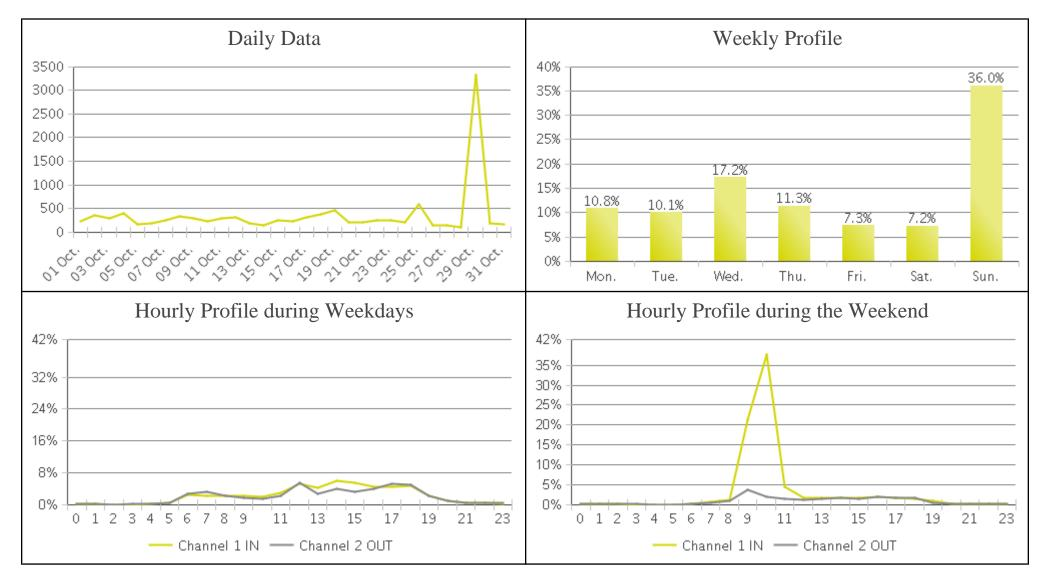




## Billy Wolff Trail at N Street (Pedestria...



Period Analyzed: Sunday, October 01, 2017 to Tuesday, October 31, 2017





## **Billy Wolff Trail at N Street (Cyclists)**

Period Analyzed: Sunday, October 01, 2017 to Tuesday, October 31, 2017



