

Billy Wolff Trail at N Street

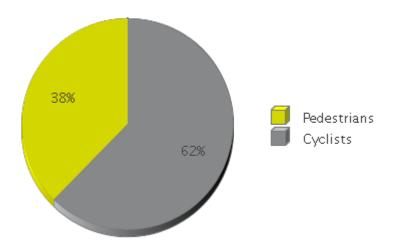
Period Analyzed: Friday, December 01, 2017 to Sunday, December 31, 2017







	Total Traffic for the Analyzed Period	Daily Average	Busiest Day of the Week	Distribution	
				IN	OUT
Pedestrians	3,568	115	Tuesday	51	49
Cyclists	5,898	190	Tuesday	50	50



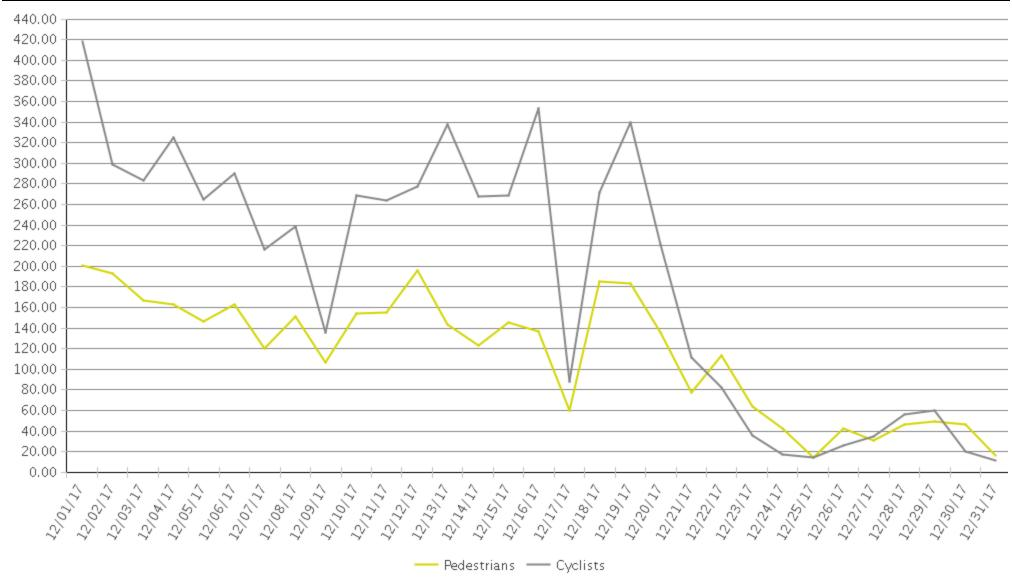
03/21/2018



Billy Wolff Trail at N Street



Period Analyzed: Friday, December 01, 2017 to Sunday, December 31, 2017

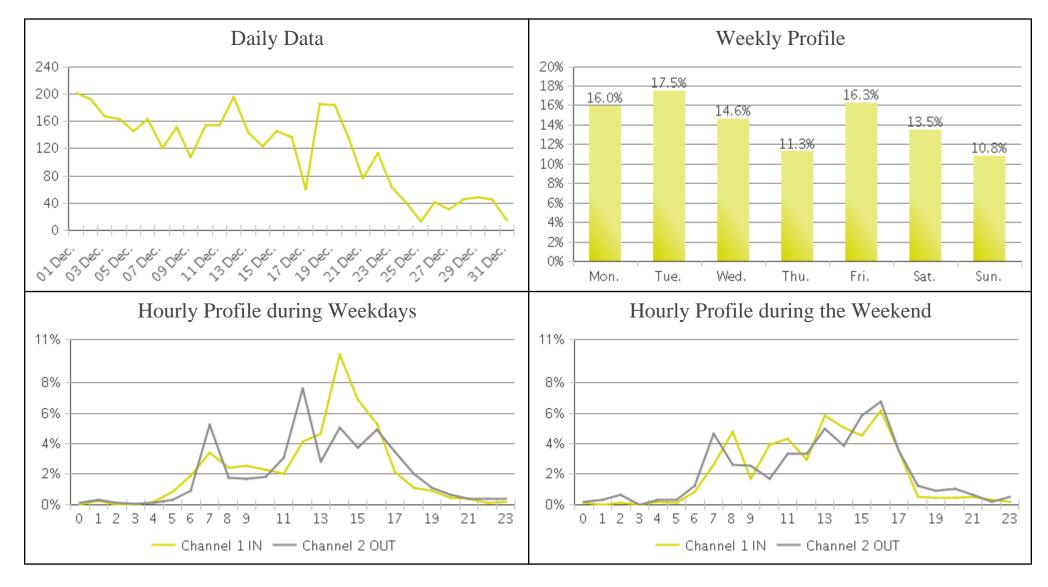




Billy Wolff Trail at N Street (Pedestria...

Period Analyzed: Friday, December 01, 2017 to Sunday, December 31, 2017







Billy Wolff Trail at N Street (Cyclists)

Period Analyzed: Friday, December 01, 2017 to Sunday, December 31, 2017



