

## **Billy Wolff Trail at N Street**

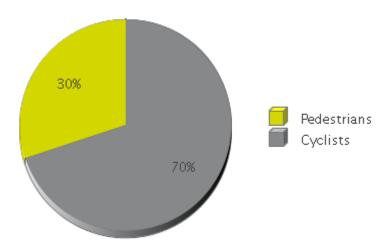
Period Analyzed: Tuesday, August 01, 2017 to Thursday, August 31, 2017







	Total Traffic for the Analyzed Period	Daily Average	Busiest Day of the Week	Distribution	
				IN	OUT
Pedestrians	7,999	258	Thursday	54	46
Cyclists	18,612	600	Thursday	50	50



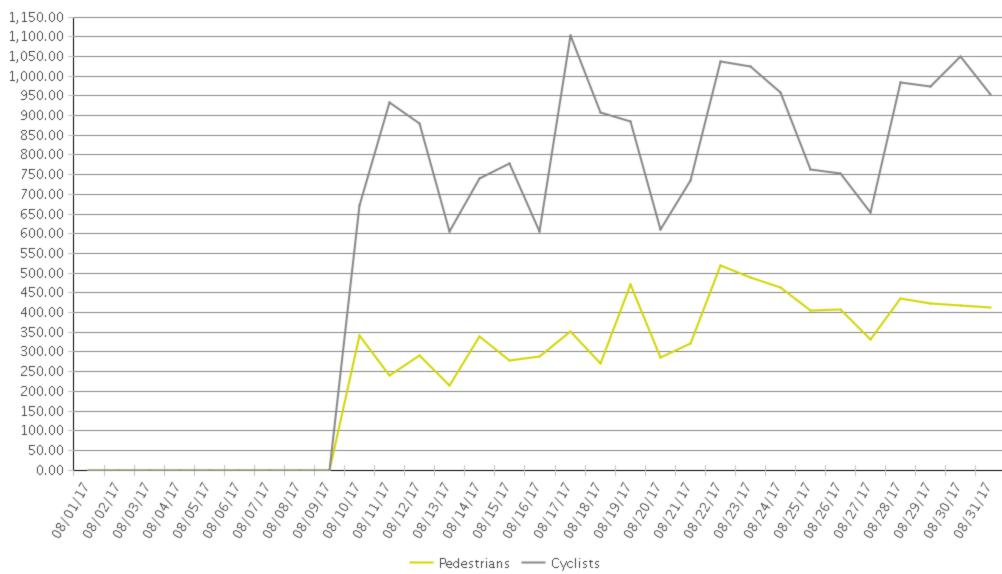
03/21/2018



## Billy Wolff Trail at N Street



Period Analyzed: Tuesday, August 01, 2017 to Thursday, August 31, 2017

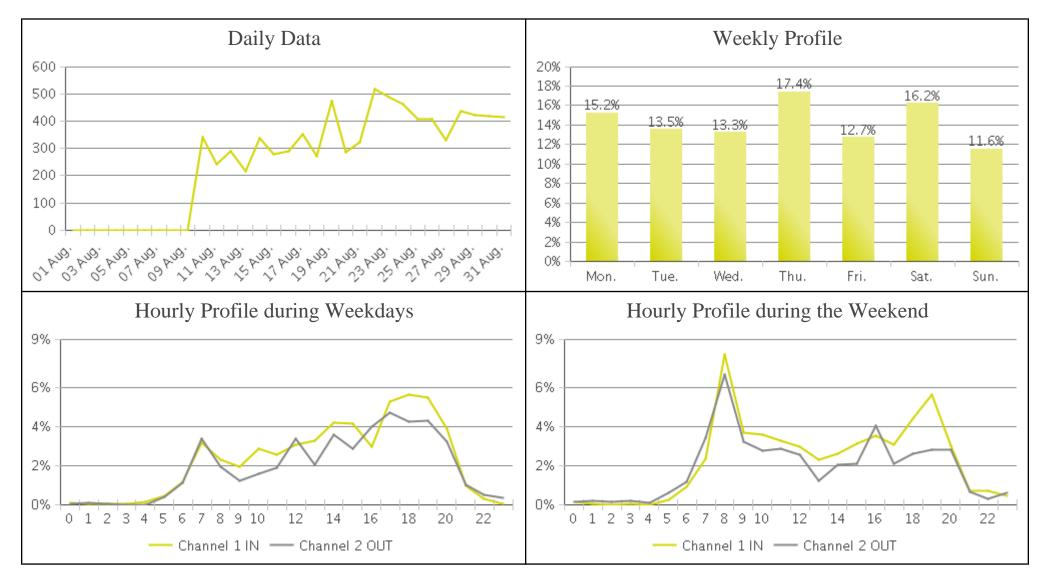




## Billy Wolff Trail at N Street (Pedestria...

Period Analyzed: Tuesday, August 01, 2017 to Thursday, August 31, 2017







## **Billy Wolff Trail at N Street (Cyclists)**

Period Analyzed: Tuesday, August 01, 2017 to Thursday, August 31, 2017



