

Billy Wolff Trail at N Street

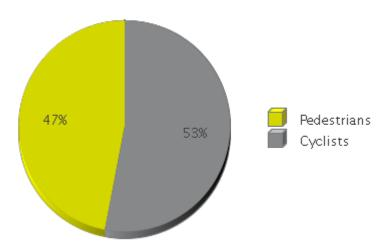
Period Analyzed: Monday, October 01, 2018 to Wednesday, October 31, 2018







	Total Traffic for the Analyzed Period	Daily Average	Busiest Day of the Week	Distribution	
				IN	OUT
Pedestrians	10,075	360	Sunday	67	33
Cyclists	11,369	406	Tuesday	50	50



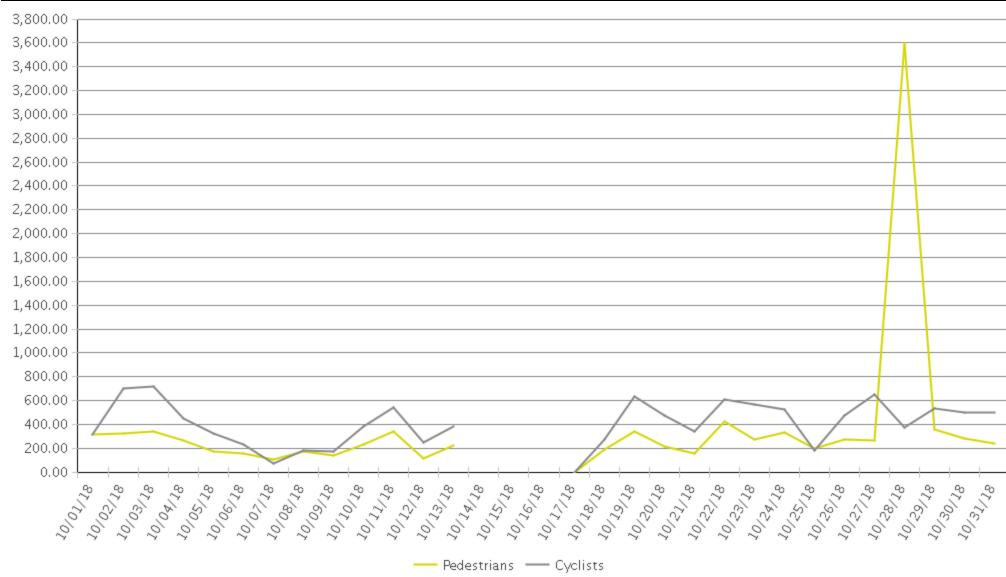
03/29/2019



Billy Wolff Trail at N Street



Period Analyzed: Monday, October 01, 2018 to Wednesday, October 31, 2018

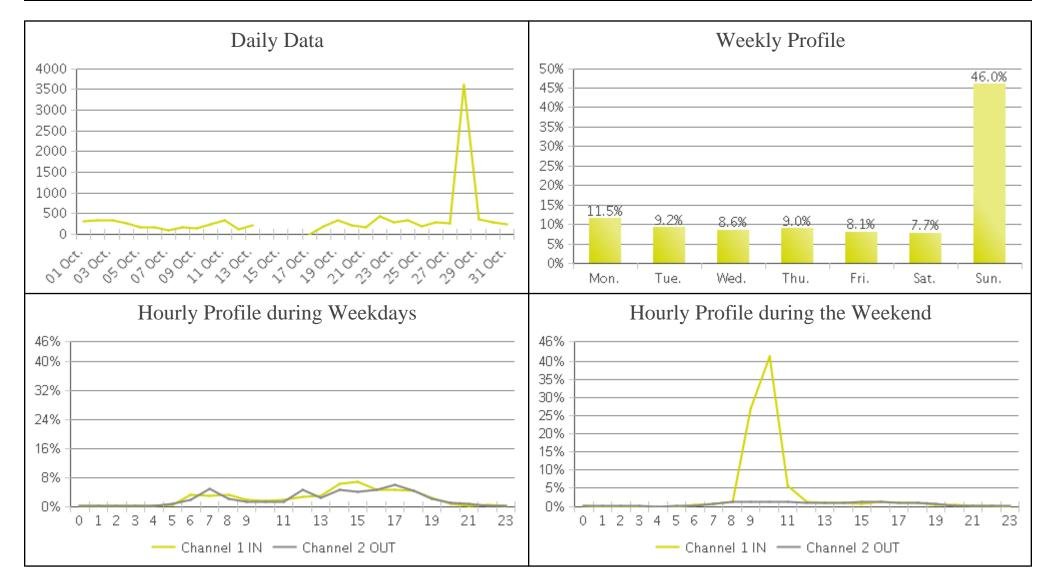




Billy Wolff Trail at N Street (Pedestria...



Period Analyzed: Monday, October 01, 2018 to Wednesday, October 31, 2018





Billy Wolff Trail at N Street (Cyclists)

Period Analyzed: Monday, October 01, 2018 to Wednesday, October 31, 2018



