

Billy Wolff Trail at N Street

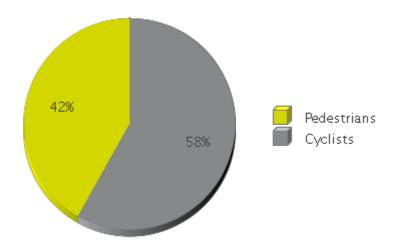
Period Analyzed: Thursday, November 01, 2018 to Friday, November 30, 2018







	Total Traffic for the Analyzed Period	Daily Average	Busiest Day of the Week	Distribution	
				IN	OUT
Pedestrians	4,709	157	Thursday	51	49
Cyclists	6,539	218	Thursday	51	49



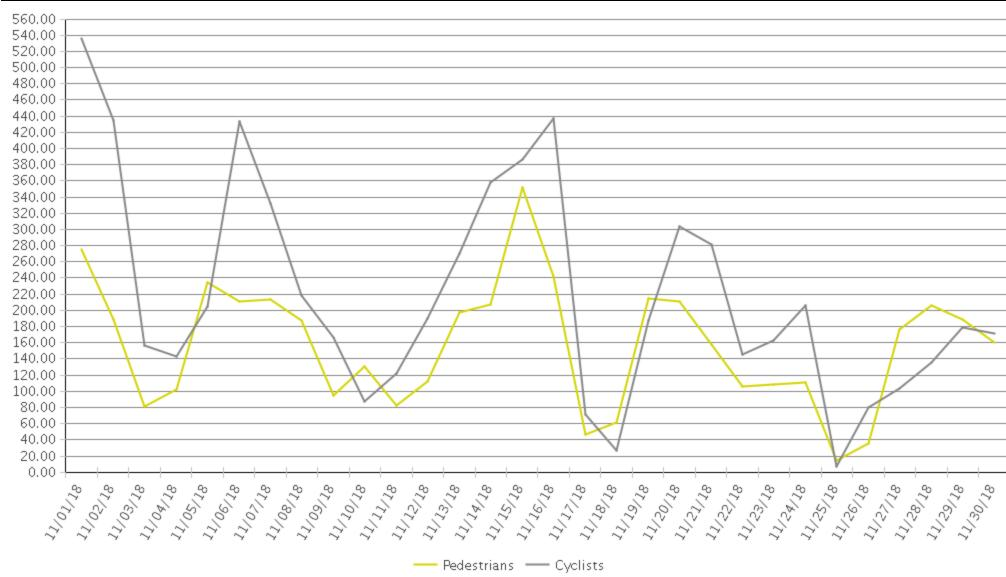
03/29/2019



Billy Wolff Trail at N Street



Period Analyzed: Thursday, November 01, 2018 to Friday, November 30, 2018

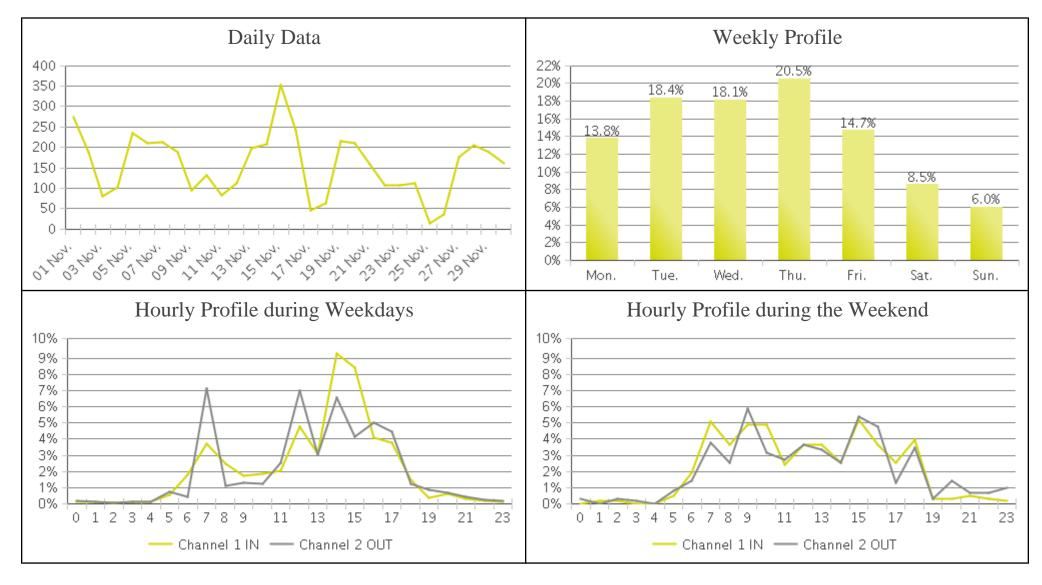




Billy Wolff Trail at N Street (Pedestria...

Period Analyzed: Thursday, November 01, 2018 to Friday, November 30, 2018







Billy Wolff Trail at N Street (Cyclists)

Period Analyzed: Thursday, November 01, 2018 to Friday, November 30, 2018



