

Billy Wolff Trail at N Street

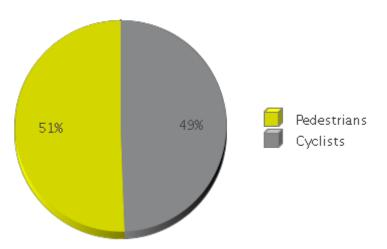
Period Analyzed: Thursday, February 01, 2018 to Wednesday, February 28, 2018







	Total Traffic for the Analyzed Period	Daily Average	Busiest Day of the Week	Distribution	
				IN	OUT
Pedestrians	5,093	182	Tuesday	53	47
Cyclists	4,973	178	Tuesday	52	48



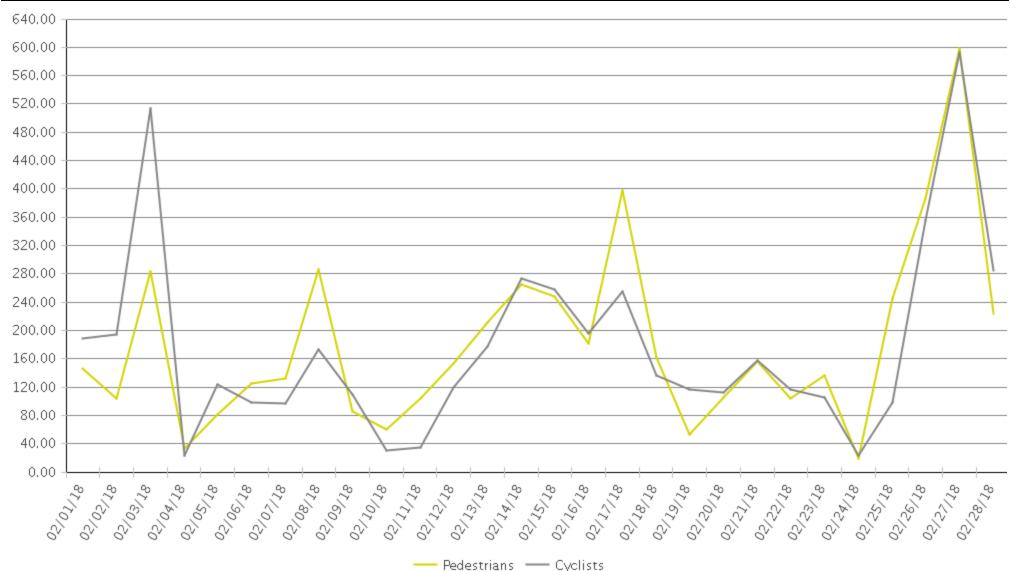
03/21/2018



Billy Wolff Trail at N Street



Period Analyzed: Thursday, February 01, 2018 to Wednesday, February 28, 2018

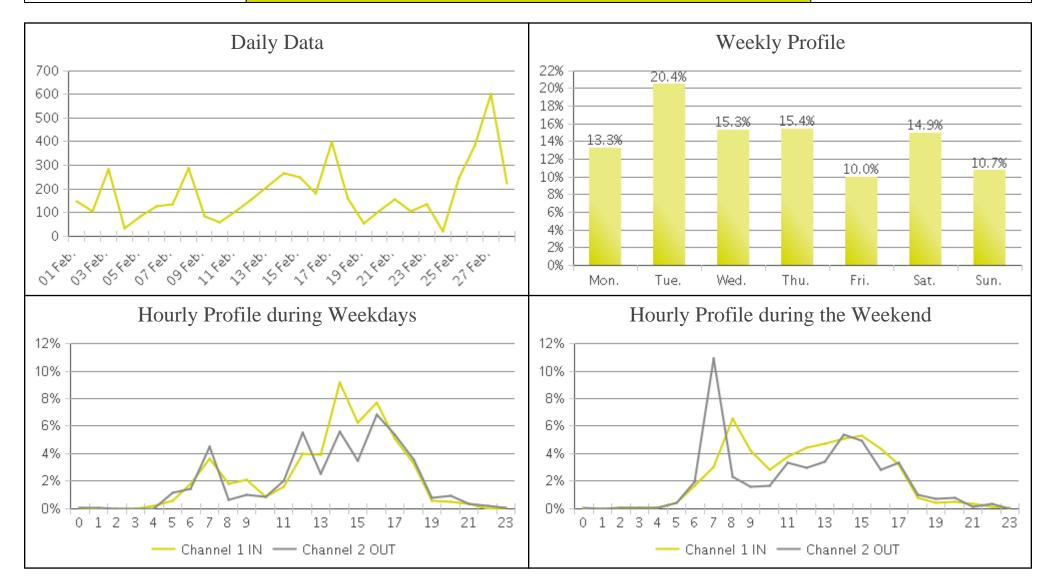




Billy Wolff Trail at N Street (Pedestria...



Period Analyzed: Thursday, February 01, 2018 to Wednesday, February 28, 2018





Billy Wolff Trail at N Street (Cyclists)

Period Analyzed: Thursday, February 01, 2018 to Wednesday, February 28, 2018



