

## **Billy Wolff Trail at N Street**

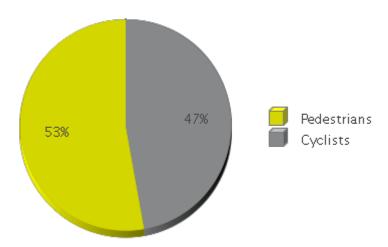
Period Analyzed: Friday, November 01, 2019 to Saturday, November 30, 2019







	Total Traffic for the Analyzed	Daily Average	Busiest Day of the Week	Distribution	
	Period			IN	OUT
Pedestrians	8,670	289	Sunday	74	26
Cyclists	7,747	258	Monday	50	50



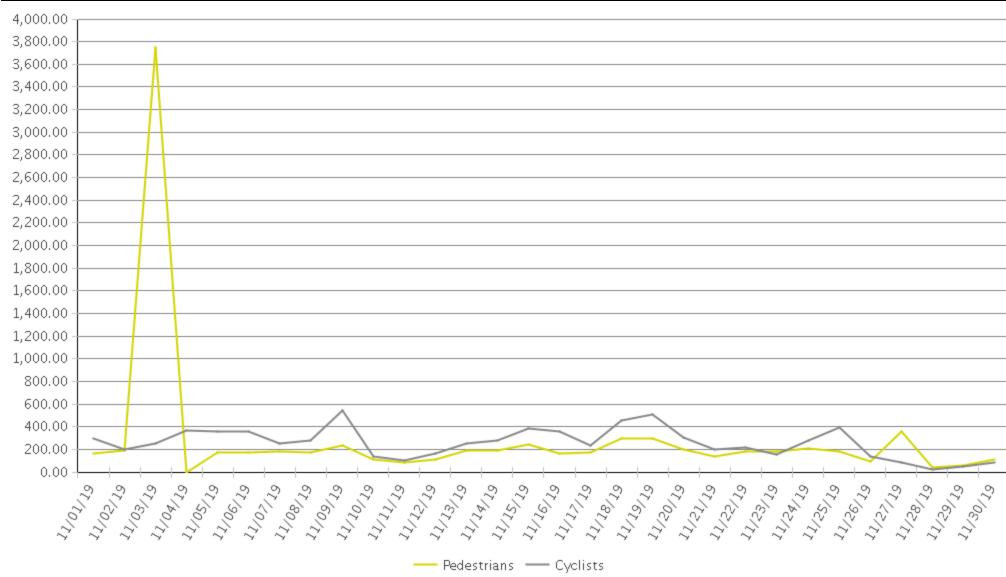
12/13/2019



## Billy Wolff Trail at N Street



Period Analyzed: Friday, November 01, 2019 to Saturday, November 30, 2019

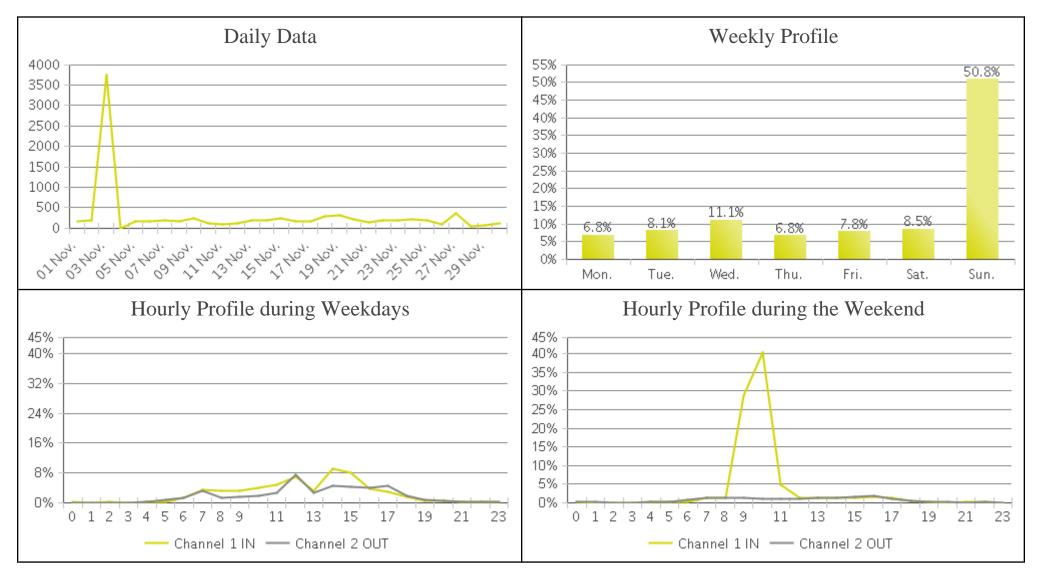




## Billy Wolff Trail at N Street (Pedestria...



Period Analyzed: Friday, November 01, 2019 to Saturday, November 30, 2019





## **Billy Wolff Trail at N Street (Cyclists)**

Period Analyzed: Friday, November 01, 2019 to Saturday, November 30, 2019



