

## **Boosalis**

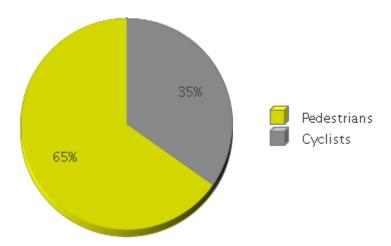
Period Analyzed: Thursday, February 01, 2018 to Wednesday, February 28, 2018





A de la companya de	

Total Traffic for the Analyzed	Daily Average	Busiest Day of	Distribution		
	Period	2 uni ji i i veruge	the Week	IN	OUT
Pedestrians	2,184	78	Sunday	52	48
Cyclists	1,165	42	Saturday	50	50



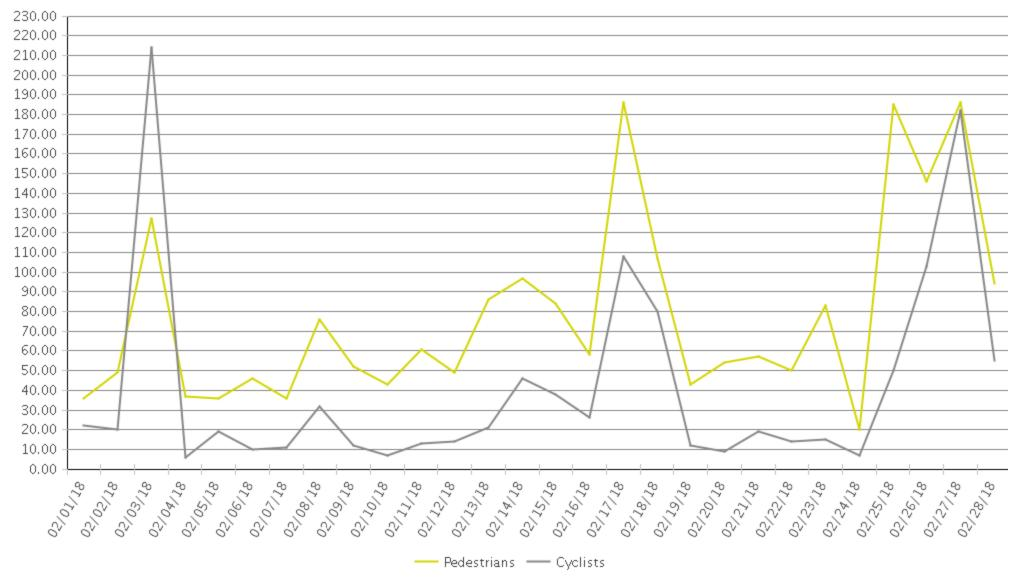
03/21/2018



## **Boosalis**



Period Analyzed: Thursday, February 01, 2018 to Wednesday, February 28, 2018

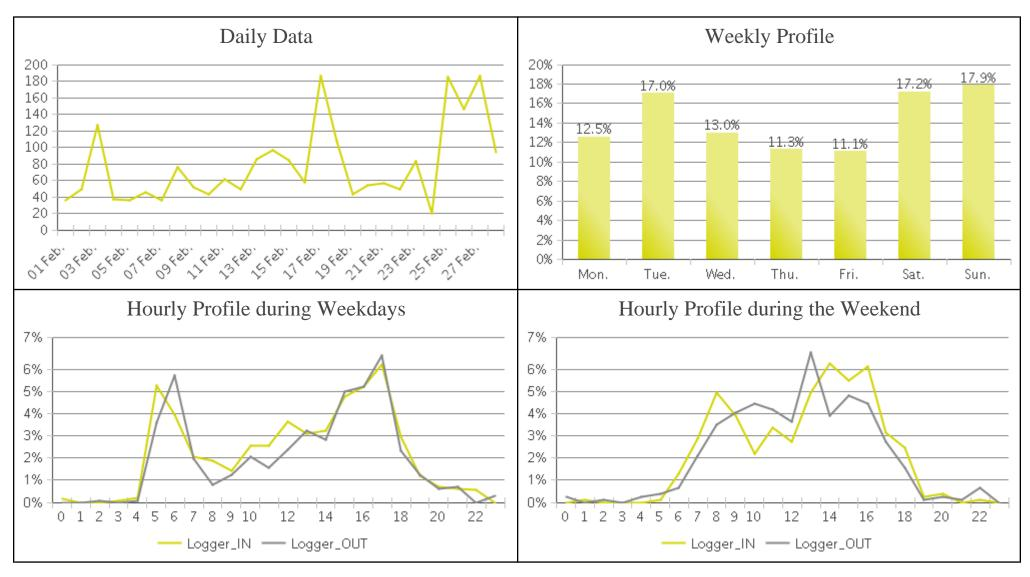




## **Boosalis (Pedestrians)**



Period Analyzed: Thursday, February 01, 2018 to Wednesday, February 28, 2018





## **Boosalis (Cyclists)**



Period Analyzed: Thursday, February 01, 2018 to Wednesday, February 28, 2018

