

## **Boosalis**

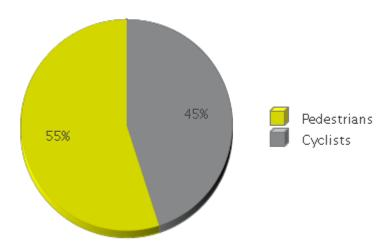
Period Analyzed: Thursday, March 01, 2018 to Saturday, March 31, 2018







	Total Traffic for the Analyzed Period	Daily Average	Busiest Day of the Week	Distribution	
				IN	OUT
Pedestrians	3,355	108	Saturday	51	49
Cyclists	2,746	89	Thursday	50	50



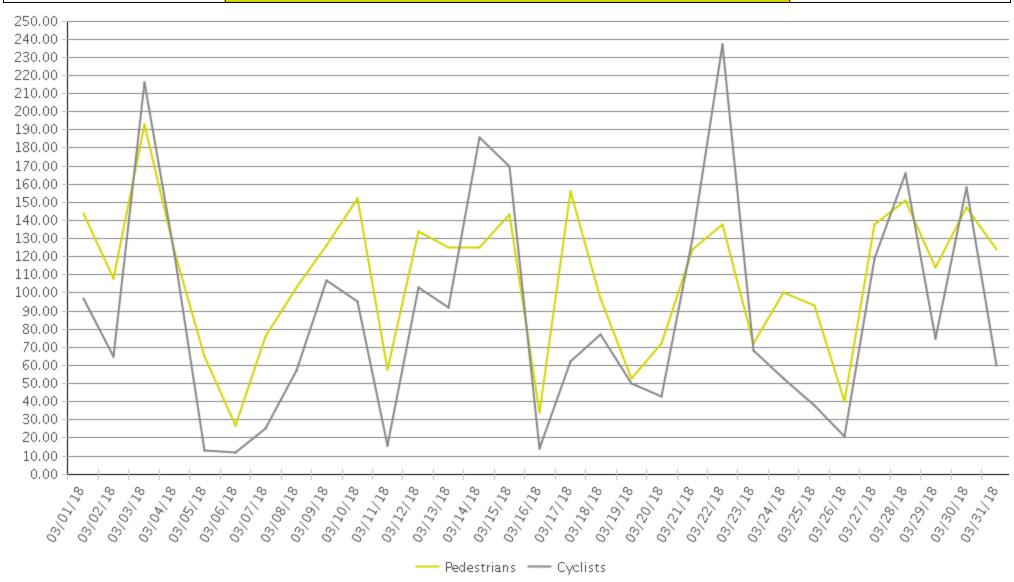
05/18/2018



## **Boosalis**

COUNTER COUNTER DATA

Period Analyzed: Thursday, March 01, 2018 to Saturday, March 31, 2018

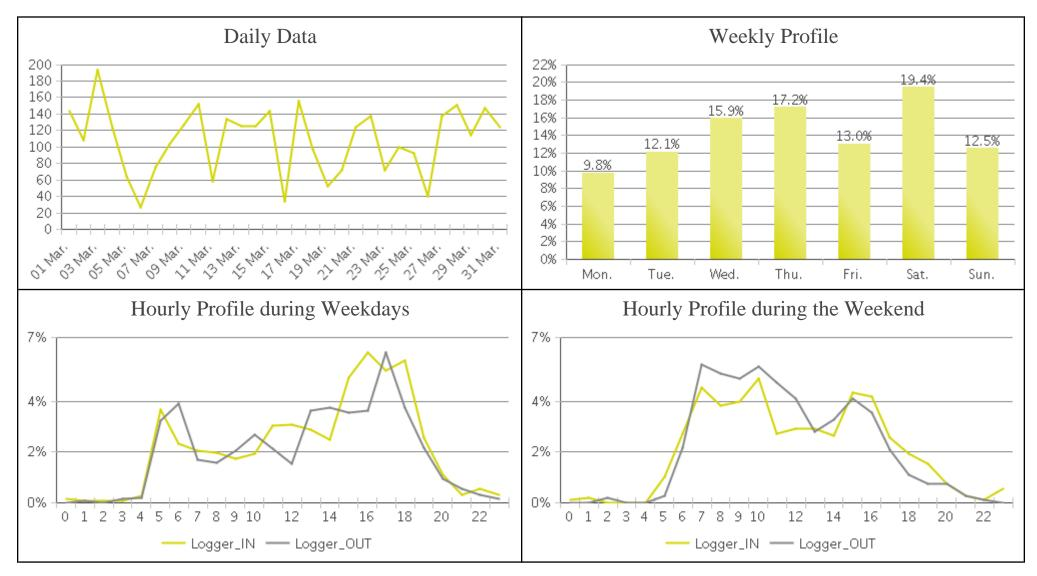




## **Boosalis (Pedestrians)**



Period Analyzed: Thursday, March 01, 2018 to Saturday, March 31, 2018





## **Boosalis (Cyclists)**

Period Analyzed: Thursday, March 01, 2018 to Saturday, March 31, 2018



