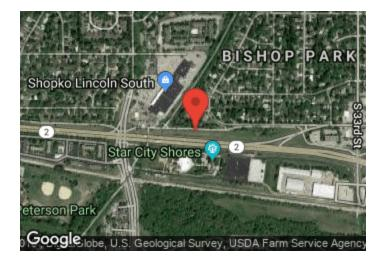


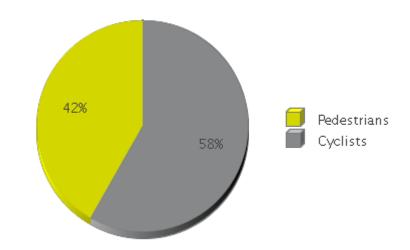
Boosalis

Period Analyzed: Sunday, July 01, 2018 to Tuesday, July 31, 2018





	Total Traffic for the Analyzed Period	Daily Average	Busiest Day of the Week	Distribution	
				IN	OUT
Pedestrians	6,540	211	Sunday	71	29
Cyclists	9,112	294	Sunday	50	50





850.00 800.00 750.00 700.00 650.00 600.00 550.00 500.00 450.00 400.00 350.00 300.00 250.00 200.00 150.00 100.00 50.00 0.00 01/01/18 07/03/18 07/04/18 07/05/18 07/08/18 87/60/10 0715118 0728/28 0/105/18 0/10/18 0/10/18 0/11/18 0/12/18 0),13,18 0),13,18 0),14,18 0,018 0,018 0,018 07,29,18 07,30,18 07,30,18 Pedestrians ---- Cyclists



Boosalis

Period Analyzed: Sunday, July 01, 2018 to Tuesday, July 31, 2018



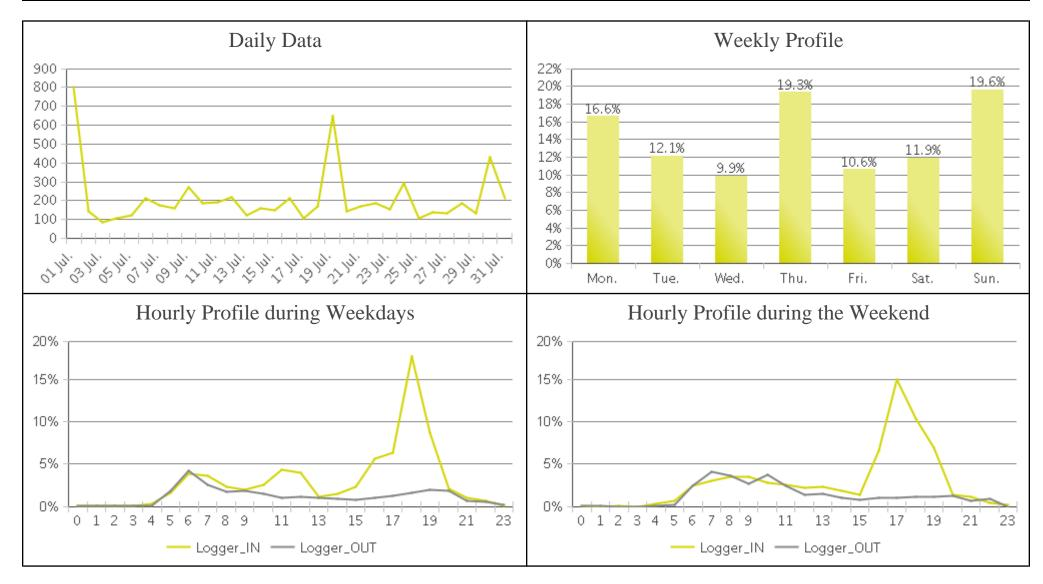
10/05/2018



Boosalis (Pedestrians)

Period Analyzed: Sunday, July 01, 2018 to Tuesday, July 31, 2018







Boosalis (Cyclists)

Period Analyzed: Sunday, July 01, 2018 to Tuesday, July 31, 2018



