

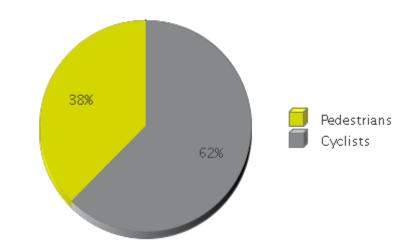
# **Boosalis**

Period Analyzed: Wednesday, August 01, 2018 to Friday, August 31, 2018

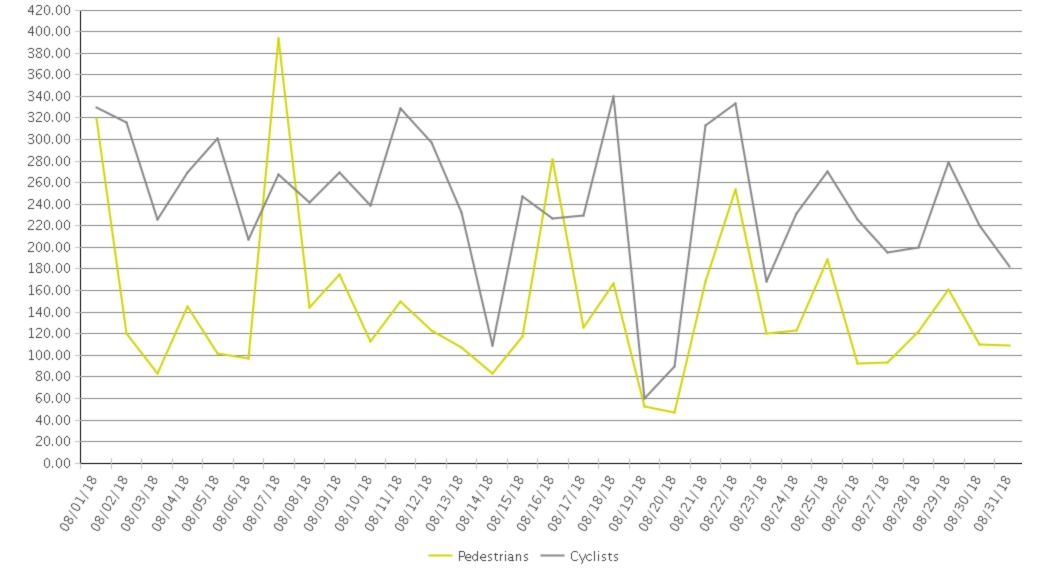


The resource of this report item is not reachable.

	Total Traffic for the Analyzed Period	Daily Average	Busiest Day of the Week	Distribution	
				IN	OUT
Pedestrians	4,487	145	Wednesday	63	37
Cyclists	7,445	240	Saturday	51	49







#### CITY OF LINCOLN<sup>®</sup> NEBRASKA

### **Boosalis**

Period Analyzed: Wednesday, August 01, 2018 to Friday, August 31, 2018

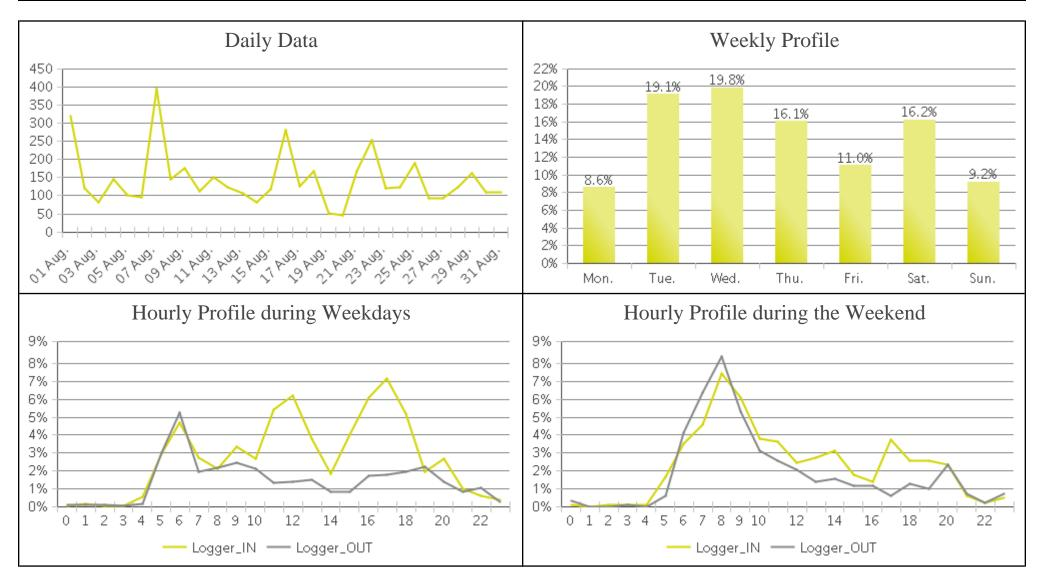




# **Boosalis (Pedestrians)**

Period Analyzed: Wednesday, August 01, 2018 to Friday, August 31, 2018







# **Boosalis** (Cyclists)

Period Analyzed: Wednesday, August 01, 2018 to Friday, August 31, 2018



