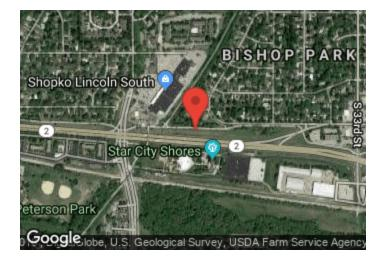


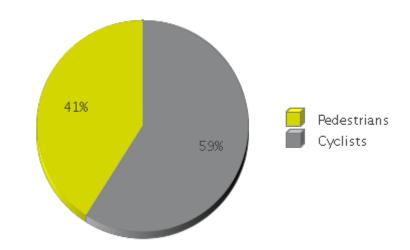
## **Boosalis**

Period Analyzed: Saturday, September 01, 2018 to Sunday, September 30, 2018





	Total Traffic for the Analyzed Period	Daily Average	Busiest Day of the Week	Distribution	
				IN	OUT
Pedestrians	4,124	137	Saturday	55	45
Cyclists	5,932	198	Monday	51	49



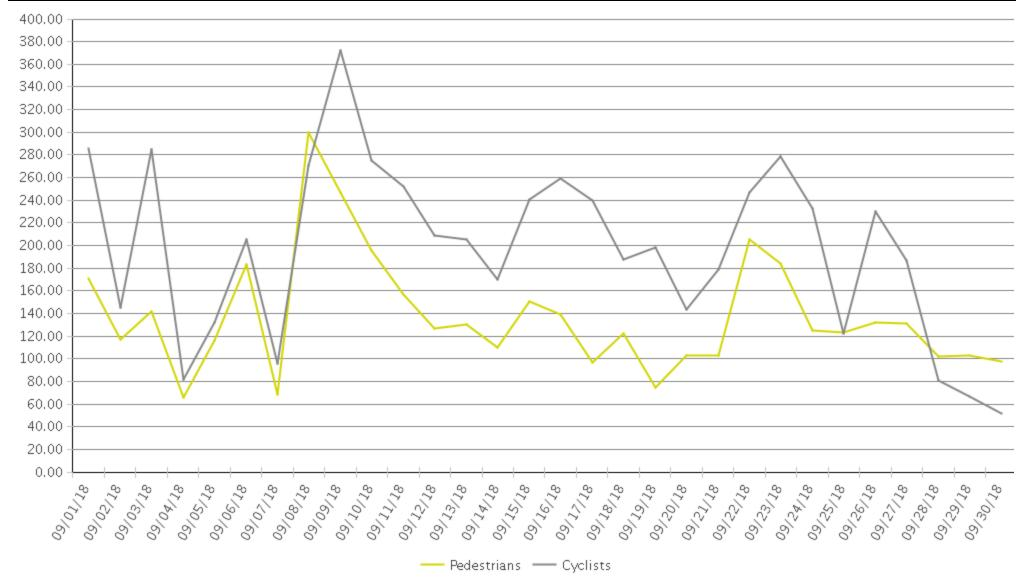




## **Boosalis**

Period Analyzed: Saturday, September 01, 2018 to Sunday, September 30, 2018





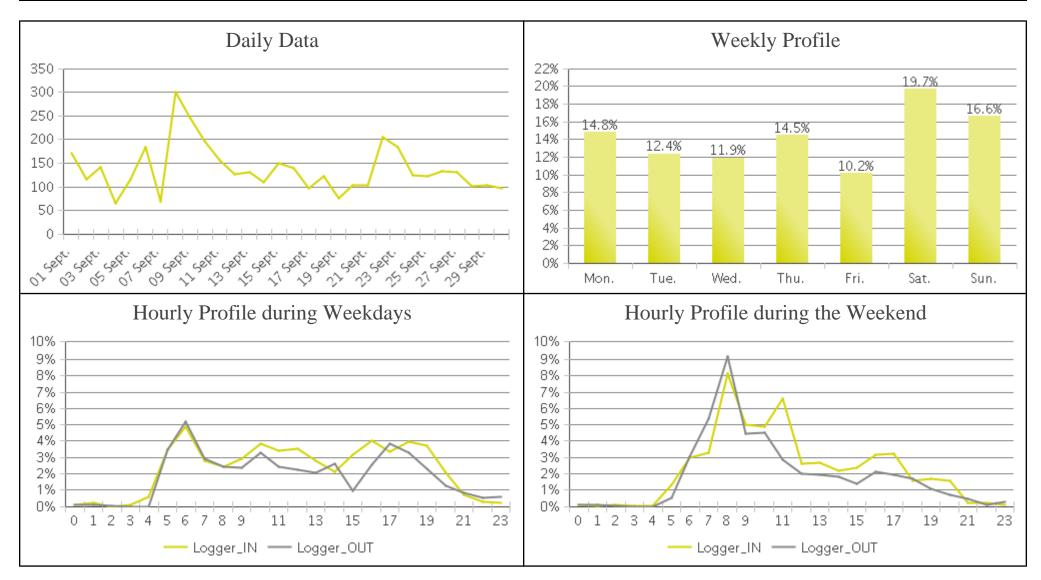
10/05/2018



## **Boosalis** (Pedestrians)

Period Analyzed: Saturday, September 01, 2018 to Sunday, September 30, 2018







## **Boosalis** (Cyclists)

Period Analyzed: Saturday, September 01, 2018 to Sunday, September 30, 2018



