

## **Boosalis**

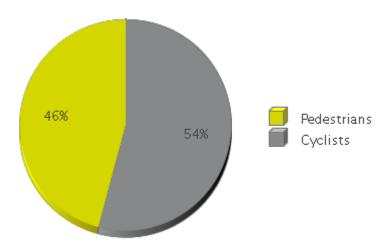
Period Analyzed: Monday, April 01, 2019 to Tuesday, April 30, 2019







	Total Traffic for the Analyzed Period	Daily Average	Busiest Day of the Week	Distribution	
				IN	OUT
Pedestrians	4,492	150	Saturday	55	45
Cyclists	5,306	177	Saturday	51	49



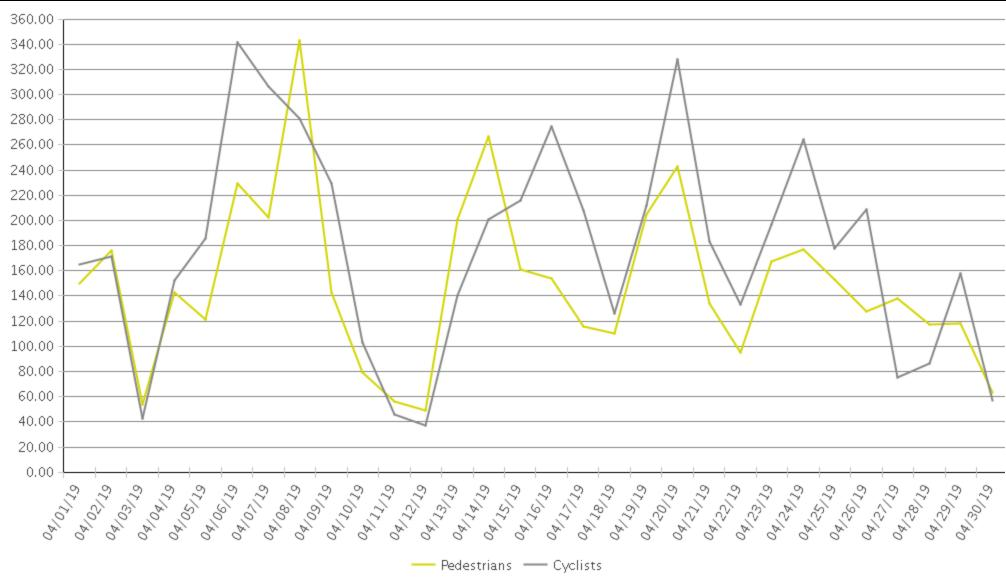
07/26/2019



## **Boosalis**



Period Analyzed: Monday, April 01, 2019 to Tuesday, April 30, 2019

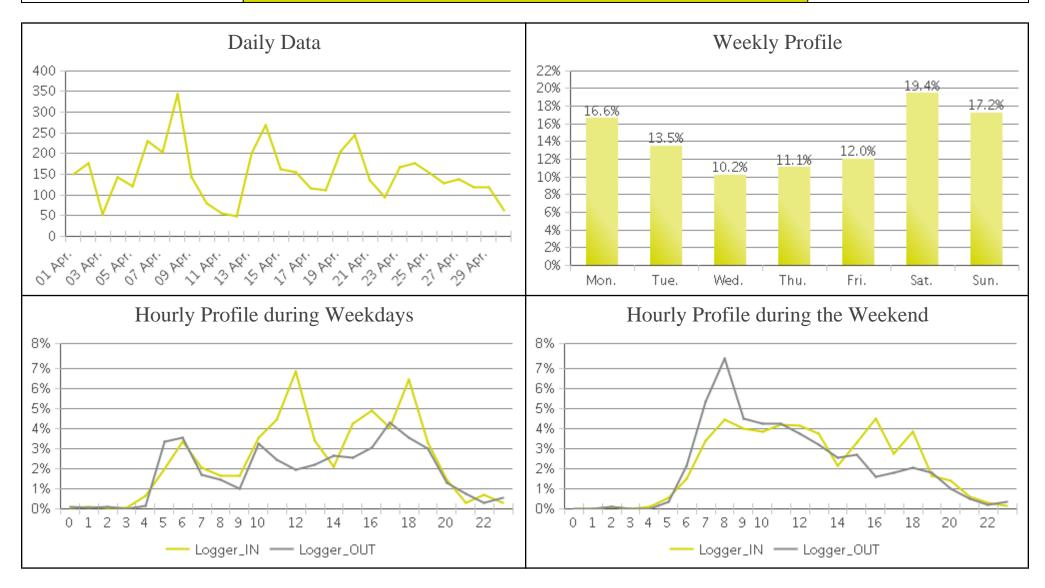




## **Boosalis (Pedestrians)**



Period Analyzed: Monday, April 01, 2019 to Tuesday, April 30, 2019





## **Boosalis (Cyclists)**



Period Analyzed: Monday, April 01, 2019 to Tuesday, April 30, 2019

