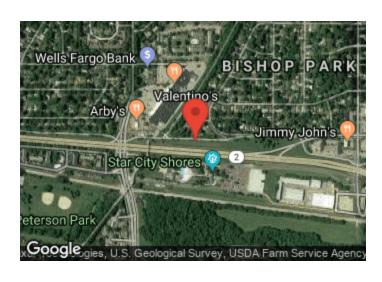


## **Boosalis**

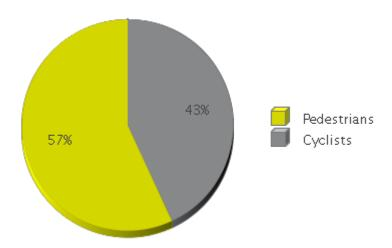
Period Analyzed: Thursday, August 01, 2019 to Saturday, August 31, 2019







	Total Traffic for the Analyzed Period	Daily Average	Busiest Day of the Week	Distribution	
				IN	OUT
Pedestrians	9,985	322	Tuesday	82	18
Cyclists	7,562	244	Sunday	49	51



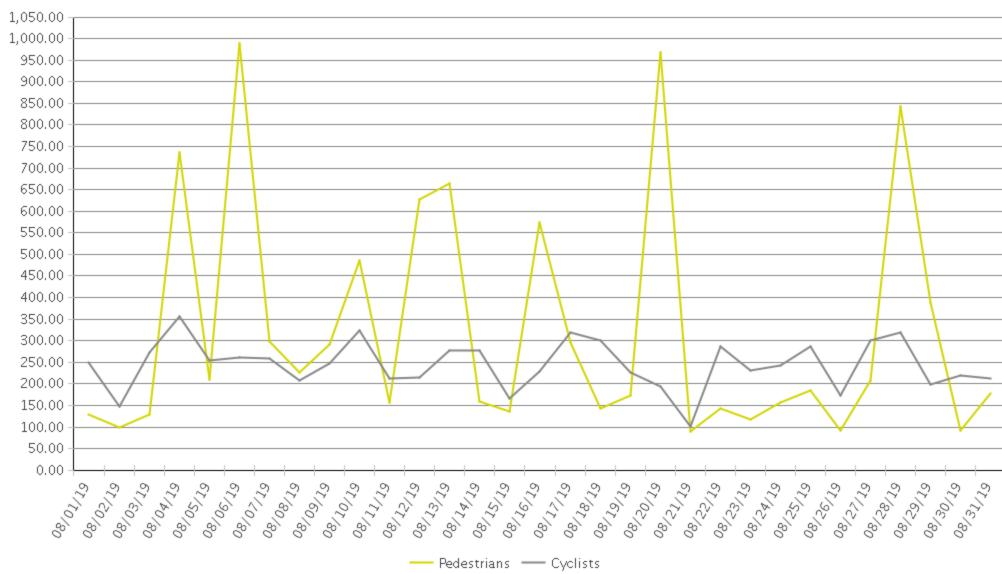
12/13/2019



## **Boosalis**



Period Analyzed: Thursday, August 01, 2019 to Saturday, August 31, 2019

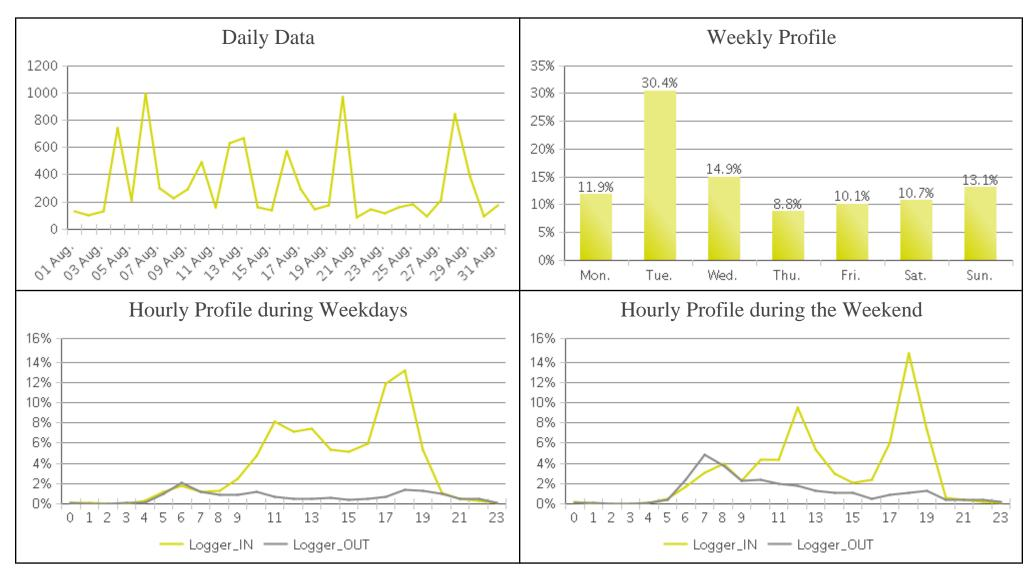




## **Boosalis (Pedestrians)**



Period Analyzed: Thursday, August 01, 2019 to Saturday, August 31, 2019





## **Boosalis (Cyclists)**



Period Analyzed: Thursday, August 01, 2019 to Saturday, August 31, 2019

