

MoPac Trail at 26th

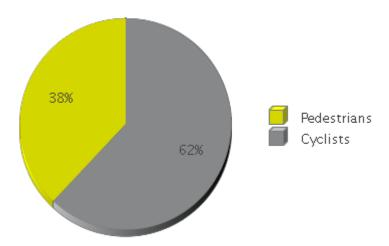
Period Analyzed: Friday, December 01, 2017 to Sunday, December 31, 2017







	Total Traffic for the Analyzed Period	Daily Average	Busiest Day of the Week	Distribution	
				IN	OUT
Pedestrians	1,434	46	Thursday	51	49
Cyclists	2,339	75	Monday	54	46



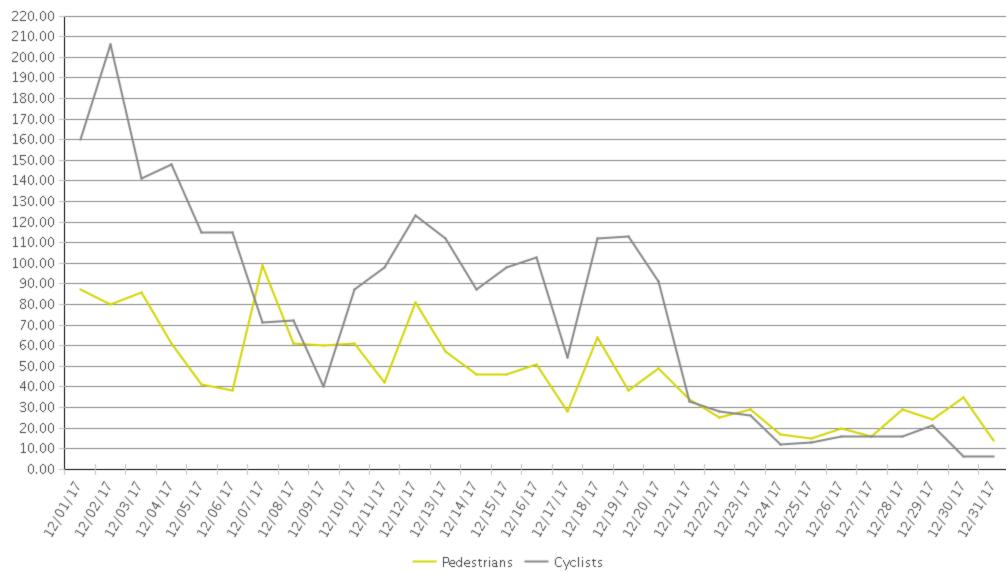
03/22/2018



MoPac Trail at 26th



Period Analyzed: Friday, December 01, 2017 to Sunday, December 31, 2017

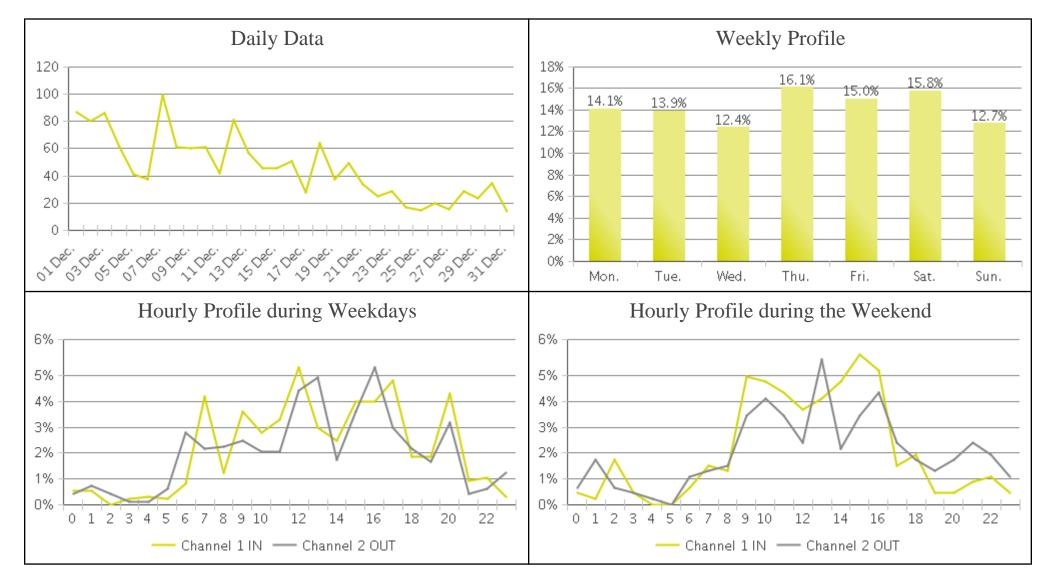




MoPac Trail at 26th (Pedestrians)

Period Analyzed: Friday, December 01, 2017 to Sunday, December 31, 2017







MoPac Trail at 26th (Cyclists)

