LINCOLN POLICE DEPARTMENT



LINCOLN POLICE DEPARTMENT

Population: 265,404


Mayor: Chris Beutler

Government: Mayor—Council

Land area: 92.72 miles

City budget: \$159,071,831

Roadways: 2,766 lane miles





CONTENT

terier from the Chief of Folice	7
Year in Review	6
Exemplary Programs	8
Award Recipients	10
Quality Service Audit	14
Organizational Chart	16
Management Division	17
Operations Division	18
Community Police Teams	20
Canine Unit	26
Traffic Enforcement Unit	27
Specialty Functions	28
Support Division	29
Criminal Investigations	32
Police Department Budget	35
Personnel Allocation	36
Dashboard Indicators	38
Calls for Service	40
Crime Statistics	43
Part 1 Index Crimes	44
Criminal Arrests and Citations	46
Traffic Citations	50
Traffic Accident Summary	53
Unit Statistics	54
Department Personnel	62
Retirements and Promotions	71



FROM THE CHIEF

Mayor Beutler, City Council members, Citizens of Lincoln,

As Chief of Police, I am pleased to share with you the Lincoln Police Department's 2013 Annual Report. This continues to be an exciting time for our organization. This past year was an exceptional year for the department by nearly every measure. I'd like to express my profound gratitude to every one of our employees who made it all happen. The real essence of the success of our department can be found in their enthusiasm, ability, and dedication - something I value and admire deeply. All of the members of the police department take seriously their responsibility to provide our community with professional, innovative and efficient police services.

We remain committed to our core values (Life, Empowerment, Accountability, Dedication, Education and Respect), which distinguish the department's leadership in excellence, creativity and innovation within the law enforcement community. The Lincoln Police Department continues to be recognized nationally as a leader in law enforcement. Our successes are based on our commitment and partnerships with the citizens we serve.

This past year we saw a reduction of 7.8% in Part I Crimes. Part I Crimes consist of murder, rape, robbery, aggravated assault, burglary, larceny/theft and auto theft, which are categories tracked nationwide by cities that participate in the FBI's Uniform Crime Reporting program. I believe our problem-oriented policing strategy contributed greatly to this decrease. Problem-oriented policing brings resources of the police and community stakeholders together and focuses on underlying problems that contribute to crime. The ability of Lincoln police officers to identify problem locations and apply solutions is a unique strategy. Rapid access to information resources, crime analysis and information technology has also played an important role in this reduction.

Our objective is to continue policing smarter, making the most of our resources, assisted by technology to deliver the best service possible. It is imperative that we maximize technology in determining the best use of these resources and place them where criminal activity is occurring.

I am confident with the commitment of our staff, the continued support of our public officials and City leadership, along with the unending support from community members, we will continue to face and overcome the challenges ahead.

James Peschong Chief of Police



"We, the members of the Lincoln Police Department, working with all people, are committed to providing quality police services that promote a safe and secure community."

MISSION, VALUES & GOALS

ORGANIZATIONAL VALUES

We are committed to...

- preserving life, and enhancing the quality of life.
- an environment that encourages problem solving, by both ourselves and the community.
 - being responsible for our actions and taking ownership of our work.
 - our community, our profession, and to each other.
- educating ourselves and our community about the causes, resolution and prevention of crime and disorder.
 - human dignity and the worth of all individuals.

GOAL STATEMENT

- Ensure that all persons may pursue their lawful activities without fear or impediment by maintaining public order.
- Reduce the impact of crime, fear of crime, and public disorder on the daily lives of Lincoln residents through patrol, crime prevention, criminal
 - investigation, and law enforcement.
- Respond to calls for service and other public needs promptly in order to provide services which resolve problems and protect persons and property.
 - Manage the fiscal, capital, information, and personnel resources of the department with efficiency and care.
 - Develop and maintain open relationships and communications with other agencies, organizations, and the public at large.
 - Protect safe and orderly transportation through traffic direction, law enforcement, and accident investigation.
 - Recruit and retain the best possible employees, reflecting the diversity of our population.
 - Provide employees with opportunities for meaningful work, challenging goals and growth throughout their career.



EXEMPLARY PROGRAMS GANG STRATEGY

Looking back at 2013, it would be difficult not to mention the uptick in gang violence. The Lincoln Police Department investigated 4 deaths (3 homicides and a suicide) directly related to gang involvement. In evaluating our gangrelated reports, the total number of gang related crime is decreasing; however, the overall percentage of violent crime within that total is increasing. Seven years ago, violent crime represented 10.94% of the gang crime in the city of Lincoln. In 2013, 21.96 % of the crimes identified as gang-related were violent crimes. (see chart) Anecdotally, the suspects display little to no regard for others or for the consequences of their actions.

At our department, gang intelligence is one area that is continually evaluated and monitored. While Lincoln clearly does not have a level of gang-related crime approaching that of other similarly sized cities, a significant number of teenagers and young adults claim to belong to gangs. The Lincoln Police Department has identified roughly 30 active gangs with 849 members (collectively). In 1996, the number of persons listed in the Lincoln Police Department intelligence data base as having gang involvement stood at 467. Those individuals have been identified through affiliations with other known gang members, while others readily admit to their involvement.

In 1996, the Lincoln Police Department developed a gang strategy. We continue to revise and update those efforts. The gang strategy was last revised in 2008, with another revision planned for 2014. Our gang unit has also seen recent changes. This last year. we increased the number of investigators. In addition, the entire unit shifted locations. When the gang unit was first established, local gangs had a strong connection with narcotic activity. It made the most sense to have the gang unit as an arm of the Lincoln/Lancaster County Narcotics Task Force. Since then, gang activity has seen notable changes. Their activity is arowing more toward robberies, burglaries and felony assaults. Therefore, the gang unit now works directly within our Criminal Investigations Unit.

Gang unit investigators know that they have a busy road ahead. It takes little time for gangs to gain a foothold in the community. We plan to continue to identify gang activity and manage it with prompt response and enforcement. Gana members need to know that their actions have consequences. Police do not own the problem and cannot solve the problem. We believe that it is crucial for the community of Lincoln to recognize a mutual responsibility shared by all citizens, all organizations, to prevent gangs and to respond to gang activity. When gang activity is evident in a neighborhood, residents are understandably fearful, and alter their lifestyle as a result. When good people abandon the porch, the sidewalk, and the street, the casual surveillance of the neighborhood by honest citizens diminishes, and the area is even more appealing to criminals as a result. Instead, we encourage citizens to actively surveil their neighborhoods - calling police about any suspected crime, gang activity, graffiti, or rumored conflicts.



EXEMPLARY PROGRAMS PUBLIC SAFETY CAMERAS

In November 2012, a pair of public safety cameras was installed at the intersection of 14th & O Streets to monitor streets and sidewalks in the area. The cameras were purchased with money seized during drug enforcement and installed with the assistance of the Public Works Department. Their placement at 14th & O Streets was a calculated decision after examining calls for service throughout the city. In 2012, 110 assaults were reported within a 500foot radius of the intersection. In 2013, that number was 111. The cameras were designed to put an extra set of eyes in an area with a high concentration of assaults. With the density of bars and foot traffic in the area, alcohol-induced fights erupt. The intersection of 14th & O Streets has long been known to be a gathering spot for socializing after bar closing time.

Shortly after the cameras' activation, the public expressed concerns over the legality and intended usage of such devices. The cameras were then turned off to allow time for further review. Over the next year, we encouraged public discussion and solicited input from Lincoln citizens. During this time, a new department policy was created to combine the procedures for all recording devices utilized by the Lincoln Police Department. The mayor and Citizens' Police Advisory Board were actively involved in the process to ensure oversight and that camera placement, operation and retention were justified.

On December 12, 2013, the cameras were re-activated and recording began. The cameras are not continuously monitored, but set on a 36 hour recording loop. If an officer feels that evidence may have been captured, a request is routed to a supervisor to secure the footage for that time frame. By year end, requests were received to examine possible evidence in a large melee and in a suicide. Though it is too soon to determine whether the cameras have made an impact, it is something we will examine annually to assess the value of each camera's placement and determine if changes are needed to camera quantity and location. Ideally, these cameras will be a deterrent to crime and provide video evidence to help identify and prosecute criminals.





THE YEAR IN REVIEW

- January 9 —Twenty-one graffiti vandalisms cleared in less than 24 hours when officers recognized the distinct backpack the suspect was wearing at the time of the offenses. Jonathan Anania was arrested with five cans of spray paint still in his possession.
- February 9—Brett Doval attempted to rob Union Bank & Trust. Several bank customers intervened and tackled Mr. Doval, holding him until officers arrived.
- February 25—The department grieved the sudden death of Officer John Clarke. He collapsed following a work-out at a local health club. He was a 21 year veteran of the Lincoln Police Department and assigned as head trainer for LPD's Canine Unit.
- March 23— Center Team organized LPD's first Gun Amnesty Day, allowing citizens to drop off unwanted firearms with no questions asked. The event proved successful with 42 guns collected, 10,000-12,000 rounds of ammunition and 1 inert mortar round.
- April 10—The department introduces online incident reports as a reporting option for the public. By year end, 324 reports were created by citizens.
- May 21—The department suffered yet another loss when Sergeant Tom Hamm was discovered deceased. During his career, he served on all five street teams and was a certified Crime Scene Investigator. Just prior to his death, he was a supervisor for the Northwest Team.
- June 15—A disagreement at a party erupted in gun fire. Michael Arellano, Jr. was later charged with 2nd degree Murder in the death of Shane Newman.
- June 19—A 17 year old girl was left paralyzed after an accidental shooting inside a friend's vehicle. The man seated in the back seat, who had been handling the handgun, Sabri Ibrahim, was later charged with 2nd degree Assault.
- June 25—A van, driven by state correctional inmate Jeremy Dobbe, collided with a mini van in the 1800 block of Van Dorn Street The Ione occupant of the mini-van, Joyce Meeks, was killed. Jeremy Dobbe later pled no contest to Manslaughter.
- June 29—David Mueller and Shane Walton found deceased, within 5 miles of each other. Through extensive investigation, it was learned that both were randomly selected and beaten to death by local gang members. Tyler Thornburg and Richard McLaughlin III were later arrested for involvement in their deaths.
- July 23—Joseph Solomon was stabbed once in the chest while drinking with several others at an apartment in SW Lincoln. Ivan Fourhorns was arrested for the murder.
- July 23—James Hudson, Jr. arrested in Beatrice following the robbery of Members Own Credit Union in Lincoln. Employees recognized him as a customer that had been in the bank just 4 days earlier.



THE YEAR IN REVIEW

- August 6—An alert bank employee was able to call 911 while watching a robbery unfold at Great Western Bank. Terrance Vogel was met with a collection of officers
 as he exited the business and was promptly taken into custody.
- August 24—A 38 year old woman was kidnapped by her estranged husband, sparking a statewide search. Thirty-two hours later, they were located in a cornfield near Imperial, Nebraska. After allowing her to escape, he ended his life.
- August 29—Grand opening of the Pinnacle Bank Arena in Lincoln's historic Haymarket.
- September 27—Amber Alert issued after Nathaniel Gonzalez took a 13 month old boy from a family member's home. Both were found safe, two hours later, inside Target on N. 48th Street. Nathaniel Gonzalez was arrested for kidnapping and auto theft.
- September 27 Inmates transferred from the downtown jail to the new facility at 3801 West O Street.
- October 7—Multiple agencies assisted in the search for a 16 year old girl after she attacked another student with a knife and a hammer at Pius X High School. The girl was located the next day, 250 miles away, in Yates Center, Kansas.
- October—Officers saw an increase in heroin usage with three overdoses reported within two weeks—one resulting in death.
- November 16—Police investigate death of transient George Ike. He suffered internal injuries possibly caused by an
 assault or collision with a motor vehicle. A lack of suspects or witnesses stalls the investigation.
- November 17—Two CALEA assessors arrive for an onsite assessment of the department. This is the ninth national
 accreditation for LPD and our first qualification for the Gold Standard.
- December 1—Erick Musito was shot in the chest while arguing with Hector Lopez over gang affiliation. As officers attempted to contact Hector about the incident, he took his own life.
- December 12—The department's first set of public safety cameras are activated at 14th & O Street.
- December 26—A woman robbed Bank of the West and fled on foot. She later tried discarding her disguise in a bathroom. Sgt. Phillips, working off duty at Bryan West Campus, spotted the woman inside the hospital. Julie Balero was arrested for Robbery.





- OFFICER OF THE YEAR
 Officer John McGahan
- CIVILIAN EMPLOYEE OF THE YEAR
 Supervisor Staci Junker
- VOLUNTEER OF THE YEAR
 Carolyn Freeman
- FOOTPRINTER'S DISPATCHER OF THE YEAR
 Jessica Johnson
- TRAINER OF THE YEAR
 Brenda Roby
- EMERGENCY MEDICAL DISPATCHER OF THE YEAR
 Matt Buser

Sergeant Todd Beam Sergeant Sandy Myers Investigator Don Fosler x2 Investigator Russ Fosler Investigator Krissa Knopik Investigator Cindy Koenig-Warnke Investigator Mike Muff Investigator Ben Seeman Investigator Bill Snoad Investigator Matt Stegman Officer John Clarke (posthumously) Officer Anthony Gratz Officer Todd Groves Officer Trent Petersen Officer Melissa Ripley Officer Dustin Romshek Officer Craig Sanne Officer Tu Tran Officer Andrew Vocasek

Records Technician Lucy Aguirre

EXCEPTIONAL DUTY AWARD

HWARD RECIPIENTS

MERITORIOUS CONDUCT AWARD

Officer Josh Fullerton

Officer Brian Golden

Officer Steve Redlin

Officer Chad Staley

Officer Matt Stegman

- CANINE SERVICE AWARD
 Officer John Clarke (posthumously)
- CIVIC ACHIEVEMENT AWARD
 Officer Kenny Morrow
- PHYSICAL FITNESS AWARD
 Officer Kyle Meyerson



LIFE SAVING AWARD

Sergeant Craig Price

Sergeant Tom Towle

Officer Aaron Bergren

Officer Josh Fullerton

Officer Brian Golden

Officer Jared Hermes

Officer Brad Junker

Officer Nikki Loos

Officer David Lopez

Officer David Moody

Officer Steve Redlin

Officer Parker Rice

Officer Matt Schiefelbein

Officer Jefforey Schwarz Officer Matt Stegman Officer Chad Staley Officer Jake Wilkinson

Dr. Mike Brown

Dr. Hank Cerny

Monika Hubby

Nicholas Hughes

Heather Kadavy

Mariah Klein

Patricia Klein

Jamie Naber

Joseph Smith

Faye Styskal

CITIZEN CERTIFICATE OF MERIT

Kathleen Chaney

Amy Kirkland

Dan Walker

HWARD RECIPIENTS

CITIZEN LIFE SAVING AWARD

Dale Brambila

Jeff Booher

Nicholas Hall

Ty Peterson

Michael Schlautman

Gary Schweitzer

Katherine Sieck

Angela Updegraff

Buck Williams

Christopher Zilly

CITIZEN MERITORIOUS CONDUCT AWARD

Tyler Anderson

Garrett Michael Bush

Adam Kornfeld

Hans Maasdam

Michael Schlautman

Katherine Sieck

David Story

Benjamin Van Horn

John Wiyual

MARKSMANSHIP AWARDS

Captain Beggs
Captain Peterson
Captain Reitan

Assistant Chief Jackson

Captain Srb Captain Stille

Captain Sundermeier

Sergeant Bucher

Sergeant Dale

Sergeant Donahue

Sergeant Garnett
Sergeant Goodwin

Sergeant To. Hruza

Sergeant Jaeger

Sergeant Junker Sergeant Koziol

Sergeant McGuire

Sergeant Meyerson

Sergeant Price

Sergeant Reynolds

Sergeant Richards
Sergeant Ripley

Sergeant Sheridan

Sergeant Sorensen

Sergeant Unvert

Sergeant Wilke

Sergeant Ward

Sergeant Wiese

Sergeant Winkler
Investigator Brownell

Investigator Danson

Investigator Dittman

Investigator Franken
Investigator Gratz

Investigator Laird

Investigator Milisits
Investigator Parker

Investigator Schellpeper

Investigator Schmidt

Investigator Weinmaster
Investigator Wesch

Investigator Wiggins

Officer Adams
Officer Atkinson

Officer Banks

Officer Beasley

Officer Bergren
Officer Berry

Officer Blowers

Officer Brandl
Officer Brenner

Officer Brodd

Officer Ca. Cleland

Officer Co. Cleland

Officer Cody

Officer Darling

Officer Day

Officer Domeier

Officer Ehrhorn
Officer Engler

Officer Faz

Officer Fitch
Officer Fullerton

Officer T. Groves

Officer Hilger

Officer Hill

Officer Hillabrand

Officer Holm
Officer Hunt

Officer Jacobs

Officer Jochum

Officer Kaiser

Officer P. Knopik Officer Kopsa

Officer Koso

Officer Kossow

Officer Lashley
Officer Lesiak

Officer Lopez

Officer Mangels

Officer R. Martin

Officer Messersmith

Officer Monico

Officer Moody

Officer Moore

Officer Muff

Officer Nichols

Officer Nitz

Officer Norton

Officer Pachunka

Officer Petersen

Officer Powell

Officer M. Pratt

Officer S. Pratt

Officer Rennerfeldt

Officer Rice

Officer Roach

Officer Robinson

Officer Sanne

Officer M. Schaaf

Officer Schmidt

Officer Simpson

Officer Sims
Officer Sorensen

Officer Urkevich

Officer Villamonte

Officer Vollmer

Officer Wagner

Officer Wambold

Officer Ward

Officer Weber

Officer Wherry

Officer Wilhelm

Officer Wilkinson

Officer Wittwer

Officer Wolbert

Officer Yindrick, Jr.



SAFE DRIVING AWARDS

Sergeant Agnew Sergeant Armstrong Sergeant Barrett Sergeant Beam Sergeant Breen Sergeant Bucher Sergeant Clark Sergeant Dale Sergeant Donahue Sergeant Farber Sergeant Goodwin Sergeant Heermann Sergeant Hruza Sergeant Jaeger Sergeant James Sergeant Karl Sergeant Kennett Sergeant Koepke Sergeant Kossow Sergeant Koziol Sergeant Kuhlman Sergeant McGuire Sergeant Miller Sergeant Munn Sergeant Myers Sergeant Price

Sergeant Richards

Sergeant Ripley Sergeant Santacroce Sergeant Sorensen Sergeant Unvert Sergeant Walsh Sergeant Wiese Sergeant Wilke Sergeant Winkler Sergeant Witzel Officer Abele Officer Adams Officer Aksamit Officer Alesch Officer Amen Officer S. Arnold Officer Baehr Officer Banks Officer Barry Officer Beasley Officer Blowers Officer Brenner Officer Brodd Officer Brownell Officer Carmichael Officer Champoux Officer Cleland

Officer Cleland

Officer Cockle Officer Cody Officer Conlon Officer Cooper Officer Cronin Officer Cue Officer Dalton Officer Danson Officer Dean Officer Denzin Officer Dimas Officer Dittman Officer Dlouhy Officer Duncan Officer Ehrhorn Officer Engler Officer Faz Officer Feldhaus Officer Fencl Officer W. Fisher Officer Fitch Officer N. Flood Officer Fosler Officer Fosler Officer Ground Officer Hauser Officer Hein

Officer Hellmuth Officer Hermes Officer Hensel Officer Herrera Officer Hilger Officer Hill Officer Hillabrand Officer Hinton Officer Hoefer Officer Holm Officer Howard Officer Hudec Officer Hulse Officer R. Hurley Officer Jacobs Officer Jennings Officer Jensen Officer Jochum Officer Johnson Officer Kaiser Officer Kopsa Officer Koso Officer Laird Officer Lashley Officer Leedom Officer Loos

Officer Mangels

Officer Martin Officer Martin Officer Maxwell Officer McBride Officer Messersmith Officer Mika Officer Milisits Officer Monico Officer Moore Officer Moore Officer Muff Officer Mullendore Officer Nadawick Officer Nelson Officer Niemeyer Officer Nissen Officer Nitz Officer Norton Officer Pachunka Officer Parker Officer Pavelka Officer Petersen Officer Pickering Officer Powell Officer Poyer Officer Pucket Officer Pulec

Officer Reha Officer Romshek Officer Russell Officer M. Schaaf Officer Schafer Officer Schellpeper Officer Schoenbeck Officer Schreiner Officer Scovill Officer Seeman Officer Sims Officer Smith Officer Sorensen Officer Spilker Officer Staley Officer Steaman Officer Stumbo Officer T. Tran Officer Tucker Officer Urkevich Officer Vollmer Officer Voss Officer Ward Officer Weber Officer Weinmaster

Officer Wesch

Officer Wherry

Officer Wiggins
Officer Winter
Officer Winterbauer
Officer Wittwer
Officer Wolbert
Officer Wolf
Officer Wood
Officer Wunderlich
Officer Yindrick, Jr.
PSO Ewoldt
PSO Miller

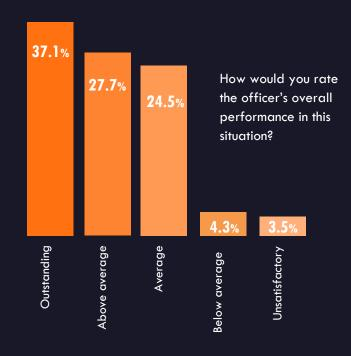
QUALITY SERVICE AUDIT

Since 1993, the Lincoln Police Department has been participating in a survey to gauge citizen satisfaction with the delivery of police services. The Quality Service Audit was developed in conjunction with Gallup, Inc. and it continues to be a valuable tool for both officers and administrators. Officers hired after 1991 are designated as participants in the survey and receive feedback from citizens on their performance. The QSA is a telephone survey which is conducted by student interns, volunteers and recruit officers. Contact is made with citizens who have had a recent police contact, whether they are a crime victim or the recipient of a traffic ticket. A sample of survey questions and the responses are listed below from the 5,854 surveys administered in 2013.

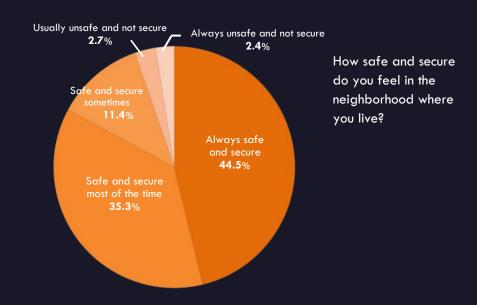
QUESTIONS	YES	No
Did the officer seem to know what he or she was doing?	93.1%	4.8 %
Did the officer listen to your side of the story or your point of view?	81.2 %	14.9 %
Were you treated with dignity when the officer approached you?	92.4 %	5.0 %
Do you feel you were treated fairly?	86.1 %	11.5 %
Was the behavior of the officer professional in every way?	92.3 %	5.4 %
Was the officer considerate of your feelings during the contact?	83.7 %	12.5 %
Did the officer say he or she would contact you again, or do something to follow up with the case?	43.9 %	56.1 %
Did the officer recontact you as promised?	62.1 %	35.5 %
Did the officer introduce himself or herself to you?	86.6 %	13.4 %
Did the officer explain the citation and the steps you must take to comply with the law,	54.2 %	45.8 %

RESPONDENTS BY GENDER 47% 53%

OFFICER PERFORMANCE



SAFETY AND SECURITY











ORGANIZATIONAL STRUCTURE



MANAGEMENT DIVISION



MANAGEMENT SERVICES

Managed by Captain Joy Citta, the Management Services Unit includes Inspections, Public Information, Technical Resources and Planning and Research. The Inspections Unit is responsible for maintenance of all General Orders, Standard Operating Procedure manuals and compliance with accreditation standards.

TECHNICAL RESOURCES

Sergeant Todd Beam and his staff provide technical support to the department, manage the mobile data project and serve as a resource to the Community Teams. They also researches, develops and implements programs relating to technological issues.

PUBLIC INFORMATION

Officer Katie Flood serves as the Public Information Officer. She coordinates the dissemination of information to the news media, maintains the General Orders manual, updates the department web site, prepares the department Annual Report and assists with accreditation.

PLANNING AND RESEARCH

Sergeant Jeri Roeder is the planning officer for the Lincoln Police Department. She is responsible for grant administration, statistical analysis, program development and accreditation.

INTERNAL AFFAIRS

The Internal Affairs unit is staffed by Sergeant Bob Farber. The Internal Affairs Sergeant works directly for the Chief of Police and conducts investigations and maintains records relating to employee conduct and complaints. The unit also provides information to the Citizen Police Advisory Board during quarterly meetings.

LEGAL ADVISOR

Assistant City Attorney Tonya Peters functions as the police legal advisor. Her office provides legal advice to department staff, training to employees, and legal assistance to police officers during criminal investigations.

ADMINISTRATIVE SECRETARY

JJ Mayer-Adams, a valued employee since 1997, provides a variety of support services to the Office of the Chief and to the department as a whole.



OPERATIONS DIVISION

Operations Division
Assistant Chief Jackson

Northwest Team Captain Butler

Southwest Team Captain Woolman

Center Team Captain Koluch Northeast Team Captain Srb

Southeast Team
Captain Fehringer

Duty Command
Captain Beggs
Captain Davidsaver
Captain Morrow
Captain Reitan
Captain Stille
Captain Wright

OPERATIONS SUPPORT













CAPTAIN BEGGS

CAPTAIN DAVIDSAVER

CAPTAIN MORROW

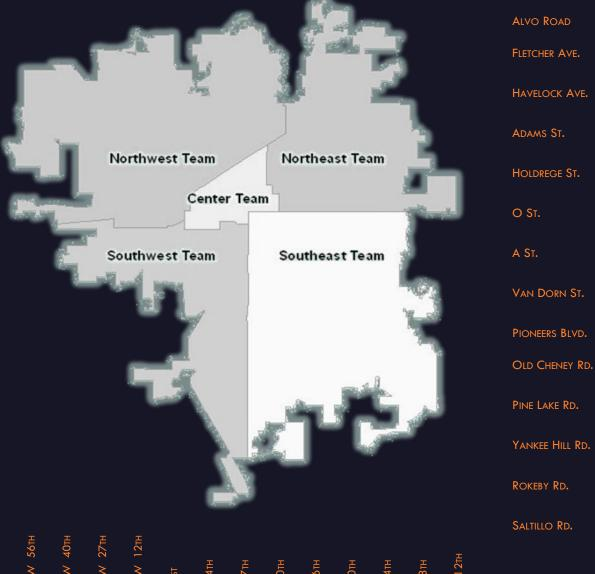
CAPTAIN REITAN

CAPTAIN STILLE

CAPTAIN WRIGHT

The Operations Support Unit is staffed by six Captains who serve as Duty Commanders. The Duty Commander manages all police operations during the shift. Other command officers, including the Chief of Police and Assistant Chief, serve as Duty Commanders when regularly assigned Duty Commanders are not available. This unit is able to provide 24 hour command services to all police field operations. In addition to this regular assignment, several duty commanders also organize special teams such as the Traffic Enforcement Unit, coordinate planning related to disaster preparedness and oversee mental health investigations.

COMMUNITY POLICE TEAMS





Agnew

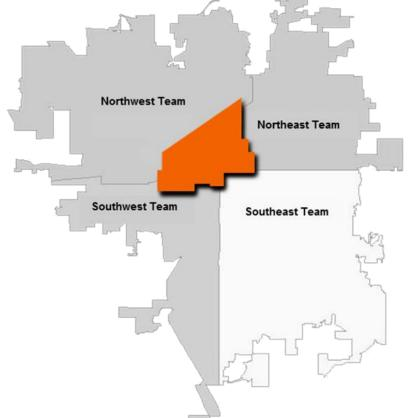
Jaeger

Kossow

Toupin

Witzel

Sheridan

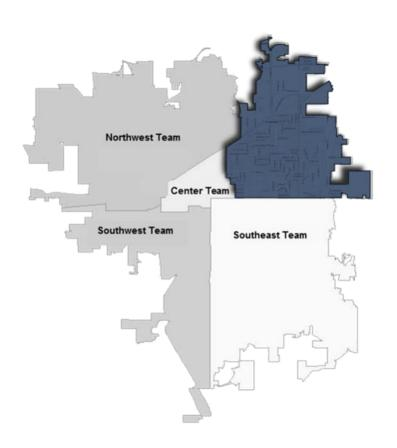


Rennerfeldt Ripley, M. Romshek (bike) **Blowers** Sanne (bike) Jensen Carmichael Lind Schamber Fisher Luce Schmidt Flood, N. Schwartz Meyer (bike) **Fullerton** Morehouse Smith, R. Grayson Nelson Stake Hamm Petersen (bike) Stone (bike) Hauser Stumbo Redlin Vocasek Hilger Reha

OFFICERS



NORTHEAST TEAM

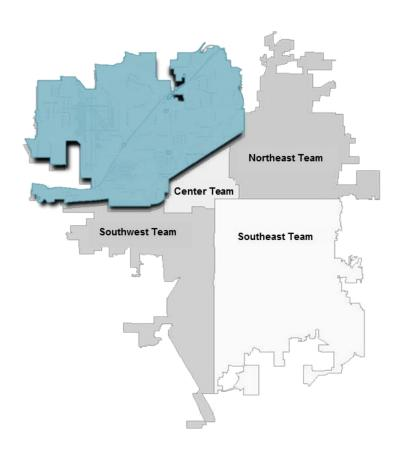


OFFICERS CAPTAIN OFFICERS OFFICERS Scovill Srb Arnold, S. Hite Tambke Brodd Jochum Urkevich **SERGEANTS** Cleland, Ca Johnson Wilhelm Junker Dolberg Meyer Meyerson Meyerson Wilkinson Domanski Miller Williams Monico Domeier Munn Moore, D. (SRO) Winter Drager Wunderlich Price Dufek Nichols, A. Zarasvand Wiese Engler Papke Feldhaus Pavelka **PSO Ewoldt** Fields Petersen Hermes Pulec

Team Statistics Calls for Service 21,813 Felony Arrests 276 Misdemeanor Arrests 3,247 Traffic Citations 6,522

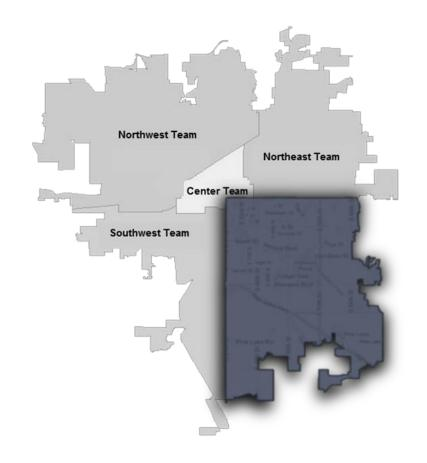


NORTHWEST TEAM



CAPTAIN	OFFICERS	OFFICERS	OFFICERS	
Butler	Alesch	Fluitt	Quandt	
	Atkinson	Genoways	Roberts	
SERGEANTS	Beasley	Golden	Schaaf, M.	
Barrett	Brenner	Hinton	Simpson	
Clark	Champoux	Hoefer	Smith, Q.	
Goodwin	Cleland, Co.	Khalil	Stegman	
Kinghorn	Cue	Kopsa	Tucker	
Kocian	Day	Koso	Villamonte	
Kuhlman	Dean	Lopez	Vollmer	
	Eliker	Martin, R.	Wolf	
	Faz	Morrow (SRO)	PSO Northcott	
	Fisher, M.	Pachunka		

Team Statistics Calls for Service 23,209 Felony Arrests 607 Misdemeanor Arrests 3,988 Traffic Citations 5,809

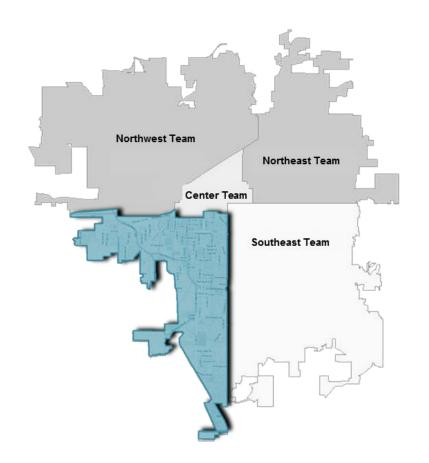




SOUTHERST TEAM

CAPTAIN	OFFICERS	OFFICERS	OFFICERS	
Fehringer	Abele	Jarecke	Schaaf, J.	
	Arnold, A.	Kaiser	Schiefelbein	
SERGEANTS	Ashley	Kounovsky	Sears	
Heerman	Bergren	Lensing	Taylor	
Hruza, Te.	Bonkiewicz	Lesiak	Tran, P.	
Hruza, To.	Conlon	Loos	Tran, T.	
James	Cooper	McBride	Voss	
Walsh	Dahlgren	Nadgwick	Wambold	
	Fitch	Norton (SRO)	Ward (SRO)	
	Graham	Pflanz	Yindrick	
	Hahne	Poyer		
	Hellmuth	Pucket	PSO Standley	
	Jacobsen	Roh		

Team Statistics Calls for Service 25,652 Felony Arrests 336 3,240 Traffic Citations 7,933 Misdemeanor Arrests





SOUTHWEST TEAM

CAPTAIN	OFFICERS	OFFICERS
Woolman	Banks	Holm (SRO)
	Cody	Howard
SERGEANTS	Coleman	Hurley, J.
Kennett	Cronin	Jackson (SR
Phillips	Denney	Knopik, P.
Ripley	Dimas	Leedom
Towle	Dlouhy	Lingelbach
Ward	Ehrhorn	Martin, M.
Winkler	Eirich	Maxwell
	Ference	McAndrew
	Grell	McGahan
	Hein	Messersmith
	Hellings	Mullendore

OFFICERS (0) Nitz Noordhoek Pickering (SRO) Pratt, M. Pratt, S. Schafer ıch Schoenbeck Sorensen Staley Wagner w Weber mith Wittwer **PSO** Miller



CANINE UNIT

The beginning of 2013 brought sadness to the Lincoln Police Department and in particular, the Canine Unit. Officer and head trainer John Clarke died February 25 of medical complications. It was with heavy hearts that we said goodbye to him. Prior to passing away, Officer Clarke and PSD Remo did have a successful track where PSD Remo located a suspect after a brief foot chase and the suspect was arrested by perimeter units. Officer Clarke and PSD Remo were able to take 8 service dog calls before his passing.

Officer Tyler Dean and PSD Kony were utilized many times in 2013. Highlights for the team include assisting the Fugitive Task Force locate Gabriel Muratella who was found hiding in a basement bedroom by PSD Kony in March. Muratella was arrested on 6 warrants, 3 felonies, 2 misdemeanors and several traffic infractions. In June, 2 suspects were located by PSD Kony hiding under a vehicle used in a robbery that ended in a car accident. PSD Kony was utilized for several cash seizures totaling \$43,000 and other narcotics sniffs yielded 4 pounds of methamphetamine during the year.

Officer Chris Howard and PSD Johann were introduced as a new canine team and had a productive year. Shortly after completion of training Officer Howard and PSD Johann located 29 grams of methamphetamine during a routine parole check. Officer Howard and PSD Johann were utilized for 10 felony and 13 misdemeanor arrests.

Officer Nikki Loos and PSD Dexter located an individual in March that was wanted for several offenses. The party was located by PSD Dexter in a stairwell after a track and was arrested. In March, a fugitive was believed to be hiding in a building. PSD Dexter was deployed inside the building and located the fugitive who was arrested. After a foot chase by officers in SW Lincoln, Officer Loos and PSD Dexter were utilized but unable to locate the persons responsible. However, several backpacks with stolen property and narcotics were located during the attempt to track them which lead to the ID's of the parties resulting in several felony arrests.

Officer Matt Pulec was selected to be a service dog handler and was assigned PSD Mikey. The team was introduced to the citizens of Lincoln in October 2013. Officer Pulec and PSD Mikey were called upon to assist the narcotics unit and as a result of that assistance, nearly \$48,000 in U.S. currency was seized. Officer Pulec and PSD Mikey were also utilized for 8 felony arrests.

Officer Jeff Urkevich and PSD Jake ended their career at the end of 2013. Officer Urkevich and PSD Jake assisted NSP in January to track a party to an enclosed trailer where he was located and arrested. In March, Officer Urkevich and PSD Jake tracked three people from a vehicle pursuit, with all three being located hiding in different locations. Several felony arrests resulted from the finds. Another vehicle pursuit resulted in PSD Jake locating a party at the Chet Ager Jr Golf Course and the party was arrested for several felonies.



RAFFIC ENFORCEMENT UNIT

The Traffic Enforcement Unit is commanded by Captain Davidsaver and supervised by Sergeant Sam Santacroce. The Unit is currently staffed with eight officers. These officers specialize in enforcing traffic laws throughout the city.

The priority of the unit is contacting drivers of motor vehicles who violate traffic laws, with special attention given to school zones, construction zones, and arterial roadways. The officers in the unit also work to resolve special problems in residential neighborhoods. The Traffic Unit deploys the "Speed Trailer" and has the ability to perform traffic and speed studies in problem areas. The Unit receives grant assistance from the Nebraska Office of Highway Safety to help its programs achieve success. Some of the major projects conducted by the Traffic Unit throughout the year are: Spring and Fall School Zone selective, Red Light Running Project and National Click It or Ticket Mobilization.

Members of the Traffic Unit also serve on the following committees: Safe Kids/Safe Communities Coalition, Safety Training Option Program, City Transportation Liaison and 180 Incident Management. Members of the Unit also assist by giving traffic safety presentations to students at various driver education programs throughout the City. Motor escorts are provided by the unit throughout the year, including the Torch Run for Special Olympics and the Lincoln Marathon.

In addition to the traffic related duties, this unit is responsible for the investigation of serious injury and fatality motor vehicle accidents. Investigator Mike Muff is the lead Accident Reconstructionist for the department. Five other investigators from the various police teams comprise the balance of the six member Reconstruction Team. They are highly trained and use specialized equipment to complete the investigation and forensic mapping of traffic crash scenes, on top of their normal assignments. Investigators Todd Kocian, Mike Muff, Derek Dittman and Grant Powell are certified by the Accreditation Commission for Traffic Accident Reconstruction (ACTAR). The quality of work produced by this team is some of the finest in the country.

SPECIALTY FUNCTIONS

CRIME SCENE TECHNICIANS

Crime scene technicians have developed specific expertise in order to process major crime scenes. In today's world of technology forensic evidence is becoming more and more important to processing crime scenes. In order to maintain proficiency, the unit trains, at a minimum, nine times a year.

FIELD FORCE

The Lincoln Police Department maintains a Field Force to provide an organized response to actual or potential disturbances caused by large groups of disorderly persons which cannot be safely resolved by standard response techniques.

HONOR GUARD

The Lincoln Police Department recognizes the need to maintain an Honor Guard consisting of Lincoln Police Department commissioned officers to participate in ceremonial events enhancing the image of the Department or to honor/memorialize a distinguished person or group.

LINCOLN METRO CLAN LAB TEAM

This team, consisting of members of LPD, Nebraska State Patrol and Lancaster County Sheriff's Office, assures an organized and well-planned response to the dismantling and collection of evidence at suspected methamphetamine clandestine laboratory operations.

MARKSMANSHIP/PISTOL TEAM

The Marksmanship Team was established to increase officer awareness of good marksmanship and provide an incentive for officers to attain their maximum potential with side arms. The team travels to compete against other law enforcement agencies across the country.

SWAT TEAM

The Special Weapons and Tactics Team responds to high-risk situations requiring specialized tactics and coordination. The purpose of the team is to accomplish its objectives with minimal risk to officers and citizens.



SUPPORT DIVISION



SUPPORT DIVISION



NARCOTICS UNIT

The Narcotics Unit is an interagency task force composed of officers from the Lincoln Police Department, Lancaster County Sheriff's Office and the University of Nebraska Police Department. The Narcotics Unit works cooperatively with several other State and Federal agencies. Supervised by Captain Chris Peterson, the narcotics unit conducts investigations into drug trafficking and other drug law violations with an emphasis on mid and upper level drug dealers.



EDUCATION & PERSONNEL

The Education and Personnel Unit provides a wide variety of services related to training and human resources. This includes the extensive task of recruitment and hiring of police recruits, conducting police training academies, providing in-service and elective training for veteran officers. The unit also administers the Neighborhood Watch and Business Watch programs and provides numerous crime prevention presentations and special projects. Captain Genelle Moore, who commands the unit, has continued to challenge her staff to provide high quality training and a maximum amount of services for a minimal amount of expenditure. Follow this link to learn more about becoming a part of the Lincoln Police Department.



INFORMATION TECHNOLOGY

The Information Technology Unit is directed by Clair Lindquist. The unit develops computer applications and provides technical support to all department personnel. The department's computer-based records system is maintained by Information Services.



VICTIM/WITNESS

The Victim/Witness Unit is administered by JoAnna Briggs. The unit provides information and support services to victims and witnesses of crime. The mission of the Victim/Witness Unit is to help victims deal with the effects of crime. The unit utilizes extensive volunteer resources to assure that victims and witnesses are provided with the information and assistance that they need.



POLICE GARAGE

Fleet Manager Pat Wenzl directs the operation of the department's fleet and garage facility. He is responsible for acquiring, up-fitting, repairing, maintaining, and replacing all department vehicles and pieces of equipment. Other light duty city-owned vehicles are also managed by the police garage.

SUPPORT DIVISION

RECORDS



Heather Baker coordinates the efforts of the Records Unit which processes and maintains all case files, disseminates reports and criminal history information. The Records Unit must ensure that cases are cleared following the Uniform Crime Reporting guidelines. A public counter is staffed to assist citizens with obtaining permits and providing information such as copies of criminal histories, incident reports and mug shots.

CRIME ANALYSIS



Criminal intelligence information is maintained and disseminated by the Crime Analysis Unit. The unit also manages the Crime Stopper's program, crime mapping, pawn entries, and a variety of other data entry functions. The unit documents and analyzes crime patterns and trends. Andrew Dasher coordinates the unit which also provides an on-line summary of significant cases worked by officers.

FINANCE



Michele Selvage supervises the payroll and accounting activities of the department. The unit is responsible for the management of financial accounts, and the payroll for department employees.

EMERGENCY COMMUNICATIONS



Julie Righter manages employees trained to handle a variety of police, sheriff, fire and medical emergencies. They are responsible for receiving, prioritizing, and sending appropriate assistance to the citizens of Lincoln and Lancaster County. In addition, the dispatchers provide callers with emergency medical dispatch instructions when needed. For more information about the Emergency Communications Center, follow this link to their 2013 Annual Report.

FORENSIC UNIT



Erin Sims supervises the activities of the Forensic Unit. The unit conducts fingerprint examinations and maintains AFIS (Automated Fingerprint Identification System). In addition, members of the unit perform document examinations and maintain the department's photography lab.

PROPERTY UNIT



The unit, managed by Pam Fittje, is responsible for maintaining the custody of all seized evidence, processing abandoned vehicles and bicycles, ordering and distributing department supplies and equipment.

CRIMINAL INVESTIGATIONS



Captain Jon Sundermeier commands the Criminal Investigations Team. The team provides support and assistance to the Community Police Teams, conducts specialized investigations and coordinates follow-up investigation of major crimes. Case detectives and investigators are assigned to work with Community Police Team officers on Lincoln's most significant crimes against persons and property. Gang analysts are also assigned to the unit to track known gang populations and crimes associated with suspected gang members. The Criminal Investigations Team is fortunate to have access to two polygraph examiners whom assist with investigations and preemployment interviews. Specialized units help to complete the team.

TECHNICAL INVESTIGATIONS

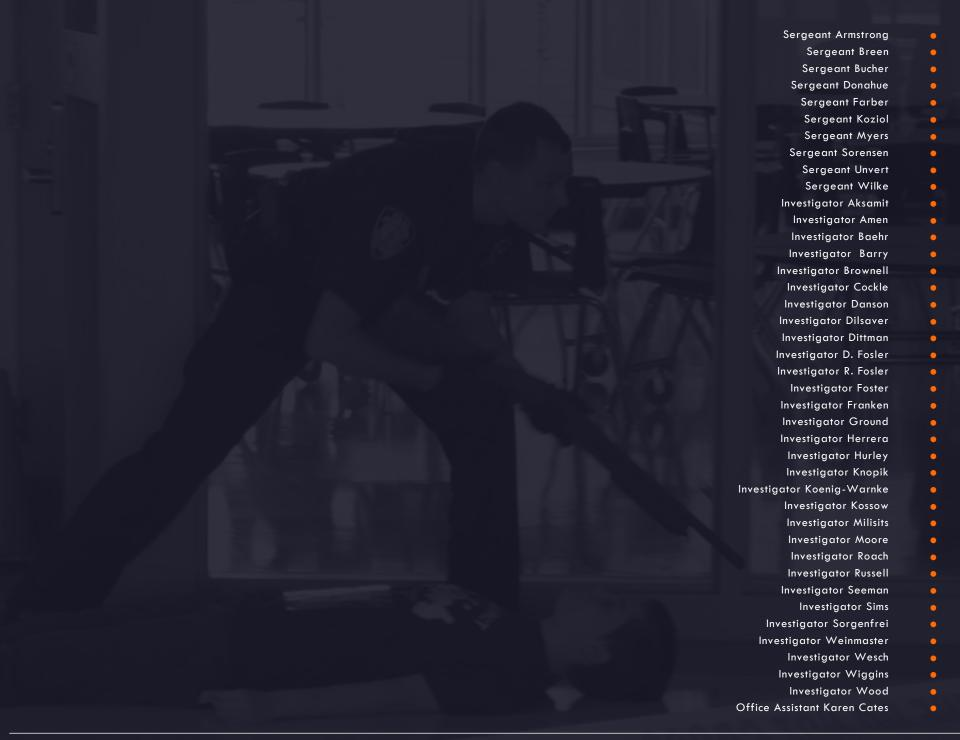
The Technical Investigations Unit is supervised by Sergeant Sandy Myers. The primary mission of the Unit is to enforce city, state, and federal laws by working with law enforcement and other agencies. The secondary mission is crime prevention by education. TIU is responsible for investigating white collar crime, frauds, forgeries, credit card thefts, liquor and vice, keno, abuse of vulnerable adults, embezzlements, counterfeiting, perjury and highly confidential investigations.

ELECTRONIC EVIDENCE UNIT

The Electronic Evidence Unit is supervised by Sergeant John Donahue. The primary mission of the unit is to support all investigations involving acquisition, preservation and analysis of electronic evidence. The unit also works with Nebraska Internet Crimes Against Children and federal task forces to enforce local, state, and federal laws pertaining to computer crimes and cellular phones. Members of the unit receive specialized training in computer crimes, forensic computer and cellular phone analysis in a lab environment, as well as proactive criminal investigations.

FAMILY CRIMES

Under the direction of Sergeant Mark Unvert, the Family Crimes Unit investigates missing juveniles and serious crimes against children. The unit reviews reports of domestic violence and child abuse/neglect to ensure that sufficient information and evidence are gathered. Family Crimes Investigators also receive specialized training to handle investigations of incest and sex crimes involving juveniles.



2013 STATISTICS

DEPARTMENT BUDGET

Fiscal year 2013—2014: \$43,350,253

Expenditures by Division

 Operations
 \$ 20,822,181

 Support
 \$ 11,819,455

 Garage
 \$ 4,632,855

 Management
 \$ 1,207,260

 911 Communications
 \$ 3,866,303

 Radio Maintenance
 \$ 1,002,199

Expenditures Summary

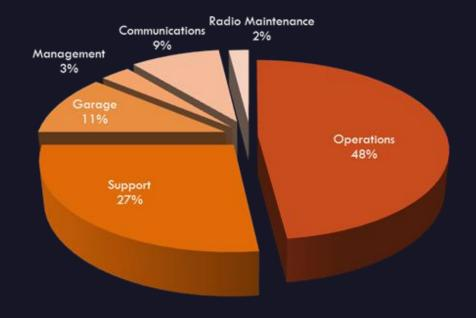
Personnel \$ 31,998,471

Supplies \$ 2,055470

Services \$ 7,640,712

Equipment \$ 1,495,600

Transfers \$ 160,000



PERSONNEL ALLOCATION

COMMISSIONED PERSONNEL	MANAGEMENT	OPERATIONS	SUPPORT	TOTAL	SALARY SCHEDULE	minimum-maximum
Director	1.00	-	-	1.00	\$55,950 -	\$1 <i>57,</i> 500
Chief of Police	1.00	-	-	1.00	\$55,950 -	\$1 <i>57,</i> 500
Assistant Chief	-	-	1.00	1.00	\$78,549 -	\$131,529
Captain	1.00	11.00	3.00	15.00	\$64,965 -	\$108,776
Sergeant	3.00	31.00	17.00	51.00	\$60,852 -	\$77,054
Police Officer	2.00	186.00	<u>63.00</u>	<u>251.00</u>	\$46,419 -	\$65,620
Subtotal	8.00	228.00	84.00	320.00		
Civilian Personnel	MANAGEMENT	OPERATIONS	Support	TOTAL		
Account Clerk II	-	-	1.00	1.00	\$34,031 -	\$44,294
Account Clerk III	-	-	2.00	2.00	\$36,760 -	\$46,584
Administrative Officer	-	-	1.00	1.00	\$53,745 -	\$71,689
Audio Video Technician	-	-	1.00	1.00	\$41,217 -	\$52,630
Automotive Mechanic	-	-	7.00	7.00	\$45,336 -	\$54,367
Automotive Service Worker	-	-	4.00	4.00	\$36,774 -	\$44,368
Communications Coordinator	-	-	1.00	1.00	\$64,965 -	\$108,776
Communications Supervisor	-	-	1.00	1.00	\$53,745 -	\$71,689
Crime Analysis Manager	-	-	1.00	1.00	\$53,745 -	\$71,689
Crime Analyst	-	-	1.00	1.00	\$47,590 -	\$60,756
Crime Analyst Technician	=	-	3.00	3.00	\$45,408 -	\$60,507
Emergency Service Dispatcher I	-	-	14.50	14.50	\$36,377 -	\$46,455
Emergency Service Dispatcher II	=	-	16.00	16.00	\$42,193 -	\$53,876
Emergency Service Dispatcher III	=	-	4.00	4.00	\$48,714 -	\$62,204
ESD II/Technology Support	=	-	1.00	1.00	\$42,193 -	\$53,876
Executive Secretary	1.00	-	-	1.00	\$46,095 -	\$58,843
Fleet Manager	=	-	1.00	1.00	\$53,745 -	\$71,689
Garage Supervisor	-	-	1.00	1.00	\$48,759 -	\$65,033
ID Lab Manager	-	-	1.00	1.00	\$52,289 -	\$8 7, 551
ID Lab Specialist	-	-	2.00	2.00	\$51,137 -	\$65,302

PERSONNEL ALLOCATION

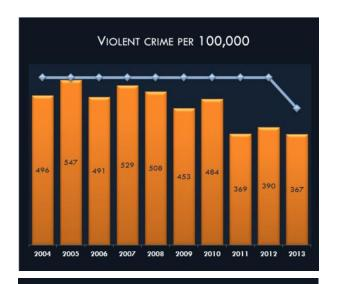
Civilian Personnel	MANAGEMENT	OPERATIONS	SUPPORT	TOTAL
ID Lab Technician	-	-	0.75	0.75
Computer Support Specialist I	2.00	-	-	2.00
Office Operations Specialist	-	-	1.00	1.00
Office Specialist	-	-	1.00	1.00
Operations Quality Assurance Coordinator	-	-	1.00	1.00
Operations Training Coordinator	-	-	1.00	1.00
Professional/Technical Workers (on call)	-	-	2.72	2.72
Property & Evidence Manager	-	-	1.00	1.00
Property & Evidence Technician	-	=	4.00	4.00
Radio System Supervisor	-	-	1.00	1.00
Radio System Lead Specialist	-	=	1.00	1.00
Radio System Specialist	-	=	3.00	3.00
Records Manager	-	-	1.00	1.00
Records Supervisor	-	=	3.00	3.00
Records Technician	-	-	24.63	24.63
Police Service Specialist (PSS)	-	-	14.00	14.00
Public Service Officer (PSO)	-	4.00	-	4.00
Senior Office Assistant	-	-	1.00	1.00
Service Desk Supervisor	-	-	2.00	2.00
Stores Clerk II	-	-	2.00	2.00
Systems Supervisor	-	-	1.00	1.00
Systems Specialist I	-	-	1.00	1.00
Systems Specialist II	-	-	1.00	1.00
Systems Specialist III	-	-	1.00	1.00
Victim Witness Manager	-	=	1.00	1.00
Victim Witness Assistant	-	-	2.70	2.70
Subtotal	3.00	4.00	136.30	<u>143.30</u>
Department Base	11.00	232.00	220.30	463.30

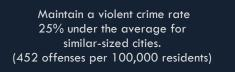
SALARY SCHEDULE		minimum-maximum
\$44,258	-	\$56,520
\$4 7, 590	-	\$60,756
\$41 , 217	-	\$52,630
\$3 <i>4,</i> 7 <i>5</i> 0	-	\$43,723
\$48,759	-	\$65,033
\$51,191	-	\$68,276
\$23,712	-	\$83,200
\$53,745	-	\$71,689
\$37,475	-	\$47,830
\$52,428	-	\$66,949
\$45,404	-	\$57,978
\$44,258	-	\$56,520
\$53,745	-	\$71,689
\$41,217	-	\$52,630
\$31,181	-	\$38,582
\$35,383	-	\$46,775
\$33,723	-	\$42,455
\$30,301	-	\$38,746
\$41,217	-	\$52,630
\$33,872	-	\$45,985
\$52,289	-	\$87,551
\$41,217	-	\$52,630
\$47,590	-	\$60,756
\$52,428	-	\$66,949
\$48,759	-	\$65,033
\$31,566	-	\$40,306

DASHBOARD INDICATORS

In 2008, the City of Lincoln began its long-term commitment to moving away from incremental budgeting and toward outcome-based budgeting. In outcomes-based budgeting, city priorities and performance criteria are identified and assessed with active input from residents. The Lincoln Police Department plays an integral part in two areas seen as priorities for the City of Lincoln: Safety and Security and Livable Neighborhoods. This dashboard presents the status of the Lincoln Police Department's performance indicators, measuring progress toward the City goals.

Safety and Security Goal 1 : Maintain a Low Crime Rate







Maintain a burglary rate 20% below the average for all cities within 50,000 of Lincoln's population. (755 offenses per 100,000 residents)

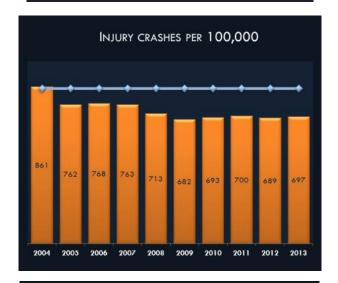


Maintain a case clearance rate of at least 24%. (National average is 19%)

DASHBOARD INDICATORS

Safety and Security Goal 3 : Traffic Safety

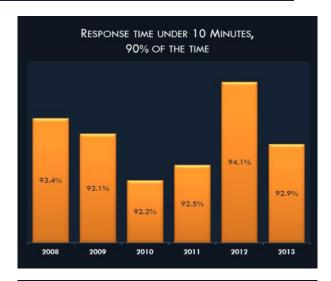
Livable Neighborhoods Goal 2: Reduce neighborhood disorder by providing services that abate nuisances, solve issues, resolve conflict and support the quality of life.



Maintain an injury traffic crash rate of no more than 850 crashes per 1000,000 residents.



Maintain a positive response rate of 75% on the Quality Service Audit question: "How safe and secure do you feel in the neighborhood where you live?"



Maintain a ten minute response time for 90% of priority 1 and priority 2 dispatches.

CALLS FOR SERVICE









TOTAL CALLS FOR SERVICE

120,049





TEN YEAR TREND 145,000 140,000 135,000 130,000 125,000 120,000 115,000 110,000 105,000 2004 2005 2006 2007 2008 2009 2010 2011 2012 2013 Calls for Service | 143,052 | 141,840 | 139,854 | 138,266 | 128,063 | 128,925 | 128,245 | 123,087 | 123,480 | 120,049

	Sunday	Monday	Tuesday	Wednesday	Thursday	Friday	Saturday
0000	967	467	516	477	499	688	975
0100	924	397	398	378	412	544	868
0200	928	355	313	329	388	505	831
0300	642	250	281	234	278	359	629
0400	395	188	192	174	235	220	335
0500	279	180	168	168	192	217	252
0600	253	232	226	247	289	257	235
0700	321	486	557	507	521	504	337
0800	394	754	727	734	708	734	502
0900	431	833	792	755	784	776	597
1000	660	898	814	866	820	895	756
1100	626	829	870	778	807	872	806
1200	749	880	954	896	944	1013	874
1300	742	924	1034	936	947	1036	808
1400	741	961	990	887	918	1006	794
1500	773	1047	1116	1087	1081	1191	833
1600	757	1165	1141	1181	1149	1119	908
1700	843	1121	1113	1071	1094	1084	895
1800	796	1047	1004	1013	938	931	885
1900	834	934	880	856	821	907	938
2000	838	840	897	890	809	921	867
2100	752	779	786	755	810	963	944
2200	646	695	<i>7</i> 11	726	724	975	964
2300	606	592	571	585	732	983	952

CALLS FOR SERVICE

This temporal heat chart displays calls for service by hour of day and day of week. This reveals trends or patterns in activity to allow better staffing and use of resources. The cool colors (white) represent slower times. The colors gradually get warmer as the numbers increase, until reaching red – the hottest, busiest time for officers.

PART I INDEX CRIMES

	2004	2005	2006	2007	2008	2009	2010	2011	2012	2013
Murder	6	4	5	6	4	4	3	4	3	5
Rape	126	110	108	114	111	126	144	170	180	148
Robbery	191	225	154	167	217	190	178	176	198	208
Aggravated Assault	866	989	937	1,029	946	836	927	603	642	613
Burglary - Residential	1,312	1,272	1,310	1,456	1,218	1,231	1,116	1,069	1,251	1,116
Burglary - Commercial	538	559	559	460	331	355	315	305	342	287
Larceny/Theft	10,596	10,108	9,649	9,421	8,203	7,912	8,367	8,365	8,202	7,577
Auto Theft	405	404	404	410	351	271	340	346	291	288
TOTAL	14,041	13,671	13,126	13,063	11,381	10,925	11,389	11,038	11,109	10,305



CRIME STATISTICS

					Percent
PART 1 OFFENSES	2012	2013	Difference	Cleared	Cleared
Murder	3	5	+ 66.7 %	3	100 %
Rape	180	148	- 17.8 %	1 <i>7</i>	11.5 %
Robbery	198	208	+ 5.1 %	62	29.8 %
Felony assault	642	613	- 4.5 %	367	59.9 %
Burglary—residential	1,251	1,116	-10.8 %	85	7.6 %
Burglary—commercial	342	287	- 16.1 %	30	10.5 %
Larceny	8,202	7,577	- 7.6 %	1,925	25.4 %
Auto theft	291	288	- 1.0 %	83	28.8 %
Arson	*	63	*	24	38.1 %
TOTAL	11,109	10,305	- 7.2 %	2,596	25.2 %

^{*} Arson was added to Part 1 Crime Statistics in 2013 following a change in LPD's arson investigation procedures. Prior to 2013, the Fire Prevention Bureau held the primary responsibility for arson investigations.



CRIME STATISTICS

				Percent
2012	2013	Difference	Cleared	Cleared
612	522	- 14.7 %	516	98.9 %
1,690	1,783	+ 5.5 %	425	23.8 %
3,825	3,386	- 11.5 %	710	21.0 %
530	568	+ 7.2 %	182	32.0 %
4,176	4,023	- 3.7 %	2,215	55.1 %
5				
1,813	1 <i>,757</i>	- 3.1 %	1,295	73.7 %
510	447	- 12.4 %	28	6.3 %
2,769	2,403	- 13.2 %	132	5.5 %
271	277	+ 2.2 %	277	100 %
	612 1,690 3,825 530 4,176 1,813 510 2,769	612 522 1,690 1,783 3,825 3,386 530 568 4,176 4,023 1,813 1,757 510 447 2,769 2,403	612 522 - 14.7 % 1,690 1,783 + 5.5 % 3,825 3,386 - 11.5 % 530 568 + 7.2 % 4,176 4,023 - 3.7 % 1,813 1,757 - 3.1 % 510 447 - 12.4 % 2,769 2,403 - 13.2 %	612 522 - 14.7 % 516 1,690 1,783 + 5.5 % 425 3,825 3,386 - 11.5 % 710 530 568 + 7.2 % 182 4,176 4,023 - 3.7 % 2,215 1,813 1,757 - 3.1 % 1,295 510 447 - 12.4 % 28 2,769 2,403 - 13.2 % 132

CRIMINAL ARRESTS

	2012	2013	Difference
FELONY ARRESTS			
Felony assault	197	261	+ 32.5 %
Burglary	173	137	- 20.8 %
Child abuse	25	16	- 36.0 %
Robbery	108	76	- 29.6 %
Sexual assault on a child	25	41	+ 64.0 %
Sexual assault - 1st degree	25	23	- 8.0 %
Terroristic threats	97	88	- 9.3 %
Use of a weapon to commit a felony	150	122	- 18.7 %
Other felony arrests	1,768	2,109	+ 19.3 %
TOTAL	2,568	2,873	+ 11.9 %



CRIMINAL ARRESTS

	2012	2013	Difference
MISDEMEANOR CITATIONS			
Consuming alcohol in public	1,117	873	- 21.8 %
Minor in possession	944	758	- 19.7 %
Assault	2,020	1,810	- 10.4 %
Trespass	981	1,079	+ 10.0 %
Theft	1,276	1,290	+ 1.1 %
Disturbing the peace	1,248	1,061	- 15.0 %
Property damage	664	625	- 5.9 %
Resisting arrest	324	306	- 5.6 %
Hitchhiking	0	0	0 %
Using identification of another	4	23	+ 475 %
Possession of marijuana	1,285	1,414	+ 10.0 %
Other	10,837	10,568	- 2.9 %
TOTAL	20,713	19,814	- 4.3 %





JUVENILE ARRESTS BY AGE

	7	8	9	10	11	12	13	14	15	16	17	TOTAL
Felony assault	0	0	0	0	0	0	23	11	9	1 <i>7</i>	12	72
Burglary	0	2	1	1	3	1	2	2	6	5	19	42
Robbery	0	0	0	0	0	0	0	0	2	5	10	17
Sexual assault	0	0	0	0	0	2	4	1	0	3	3	13
Terroristic threats	0	1	0	0	1	2	2	3	1	5	4	19
Assault	0	21	10	15	1 <i>7</i>	47	46	84	79	93	90	502
Arson	0	0	0	2	3	0	4	3	0	0	2	14
Vandalism	0	1	4	4	10	19	33	31	12	21	30	135
Theft	0	1	2	8	1 <i>7</i>	25	38	60	87	125	129	492
Fraud/Forgery	0	0	0	1	0	1	0	1	3	5	2	13
Narcotics	0	0	1	1	0	8	22	29	59	142	170	432
Trespassing	0	0	2	2	2	12	12	15	18	1 <i>7</i>	23	103



TRAFFIC CITATIONS

	2012	2013	Difference
Hazardous			
Speed	13,311	10 , 487	- 21.2 %
Fail to yield right of way (vehicle)	1,004	1,094	+ 9.0 %
Fail to yield right of way (pedestrian)	25	36	+ 44.0 %
Drive left of center	33	44	+ 33.3 %
Improper overtaking	58	62	+ 6.9 %
Violation of stop sign	1,332	1,188	- 10.8 %
School bus/stop	7	6	- 14.3 %
Traffic signal	1 <i>,</i> 793	1,747	- 2.6 %
Follow too close	387	544	+ 40.6 %
Improper turn	454	458	+ 0.9 %
Negligent driving	4,119	3,569	- 13.3 %
Defective brakes	2	5	+ 150 %
Drunk driving	1,581	1,266	- 19.9 %
Other hazardous	1,644	1,671	+ 1.6 %
Total Hazardous	25,750	22,177	- 13.9 %
Non-hazardous			
Suspended license	3,289	3,960	+ 20.4 %
Driver's license	3,095	3,326	+ 7.5 %
Improper registration	7,784	9.549	+ 22.7 %
Muffler/noise	1 <i>57</i>	181	+ 15.3 %
Lights	621	713	+ 14.8 %
Seatbelt/child restraint	4,866	4,300	- 11.6 %
Implied consent/refusal	199	207	+ 4.0 %
Other non-hazardous	4,298	5,102	+ 18.7 %
Total Non-Hazardous	24,309	27,338	+ 12.5 %
Total traffic violation citations	50,059	49,515	- 1.1 %

In 2010, a state law was enacted prohibiting use of handheld wireless communication devices while driving. Since then, our officers have issued 117 citations for the offense.

PARKING & WARNING CITATIONS

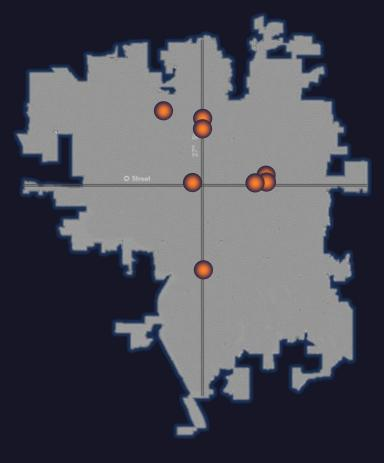
	2012	2013	Difference
Warning citations			
Speeding	8,900	8,868	- 0.4 %
Parking	776	1,130	+ 45.6 %
Traffic signal	1,178	1,180	0.2 %
Stop sign	1,369	1,188	- 13.2 %
Negligent driving	931	852	- 8.5 %
Improper turn	1,754	1,687	- 3.8 %
Fail to yield right of way (vehicle)	391	360	- 7.9 %
Fail to yield right of way (pedestrian)	2	1	- 50.0 %
Child restraints	8	2	- 75.0 %
Speeding (school zone)	43	7	- 83.7 %
Unnecessary noise (tires)	15	12	- 20.0 %
Unnecessary noise (exhaust)	148	127	- 14.2 %
No proof of financial responsibility	5,825	5,911	+ 1.5 %
No valid registration	3,743	3,977	+ 6.2 %
Skateboard	13	12	- 7.7 %
Other	7,316	7,650	+ 4.6 %
TOTAL WARNING CITATIONS ISSUED	50,523	50,197	- 0.6 %
Parking citations			
Warning citations	2,196	2,040	- 7.1 %
Parking tickets	12,626	9,890	
	14,822	9,890 11, 930	- 21.7 % - 19.5 %
TOTAL PARKING CITATIONS ISSUED	14,022	11,730	- 19.5 %

ACCIDENT CITATIONS

	2012	2013	Difference
Hazardous			
Speed	9	8	- 11.1 %
Fail to yield right of way (vehicle)	830	895	+ 7.8 %
Fail to yield right of way (pedestrian)	20	26	+ 30.0 %
Drive left of center	3	3	0 %
Improper overtaking	8	15	+ 87.5 %
Violation of stop sign	21	35	+ 66.7 %
Traffic signal	221	257	+ 16.3 %
Follow too close	344	502	+ 45.9 %
Improper turn	78	102	+ 30.8 %
Negligent driving	3,124	2,755	- 11.8 %
Defective brakes	2	3	+ 50.0 %
Drunk driving	203	212	+ 4.4 %
Other hazardous	488	602	+ 23.4 %
Total Hazardous	5,351	5,415	+ 1.2 %
Non-hazardous			
Suspended license	237	218	- 8.0 %
Driver's license	468	452	- 3.4 %
Improper registration	275	275	0 %
Muffler/Noise	1	0	- 100 %
Lights	7	6	- 14.3 %
Seatbelt/Child restraint	79	83	+ 5.1 %
Implied consent	25	24	- 4.0 %
Other non-hazardous	479	433	- 9.6 %
Total Non-Hazardous	1 ,57 1	1,491	+ 5.1 %
Total traffic accident citations	6,922	6,906	- 0.2 %

ACCIDENT SUMMARY

	2012	2013	Difference
BICYCLE ACCIDENTS			
Property damage accidents	16	16	0 %
Injury accidents	158	125	- 20.9 %
Fatality accidents	0	0	0 %
Total killed	0	0	0 %
Total Accidents	174	141	- 19.0 %
MOTORCYCLE TRAFFIC ACCIDENTS			
Property damage accidents	37	26	- 29.7 %
Injury accidents	103	78	- 24.3 %
Fatality accidents	0	0	0 %
Total killed	0	0	0 %
Total Accidents	140	104	- 25.7 %
PEDESTRIAN TRAFFIC ACCIDENTS			
Property damage accidents	3	1	- 66,7 %
Injury accidents	97	119	+ 22.7 %
Fatality accidents	2	2	0 %
Total killed	2	2	0 %
Total Accidents	102	122	+ 19.6 %
Train Accidents			
Property damage accidents	0	1	+ 100 %
Injury accidents	0	0	0 %
Fatality accidents	0	0	0 %
Total injured	0	0	0 %
Total killed	0	0	0 %
Total Accidents	0	1	+ 100 %
TRAFFIC ACCIDENTS			
Property damage accidents	6,283	6,466	+ 2.9 %
Injury accidents	1,800	1,848	+ 2.7 %
Fatality accidents	7	5	- 28.6 %
Total killed	7	5	- 28.6 %
TOTAL ACCIDENTS	8,090	8,319	+ 2.8 %



HIGHEST ACCIDENT LOCATIONS

N. 14th Street at Superior Street	86
N. 27th Street/Cornhusker—Knox	38
N. 27th Street/ Fairfield—Knox	26
N. 48th Street/O Street—R Street	25
O Street/46th Street—48th Street	23
Highway 2/S. 27th Street—Pioneers	22
O Street/25th Street—26th Street	20
O Street/48th Street—50th Street	20

		2012	2013	DIFFERENCE
CANINE	Unit			
	Number of tracks	96	87	- 9.4 %
	Building searches	23	17	- 26.1 %
	Narcotic searches	116	115	- 0.9 %
	Other searches	67	99	+ 47.8 %
CHAPLAI	NCY CORPS			
	Officer assists	66	65	- 1.5 %
	Transports	36	26	- 27.8 %
	Volunteer hours for police	126	114	- 9.5 %
CRIME A	NALYSIS & CRIME STOPPERS			
	Tips received	2,004	1,988	- 0.8 %
	Cases cleared	286	240	- 16.1%
	Arrests (custodial & citation)	254	259	+ 2.0 %
	Dollar recovery (property & narcotics)	\$325,754	\$823,307	+ 153 %
	Reward payments authorized	\$9,675	\$9,675	0 %



	2012	2013	Difference
EDUCATION & PERSONNEL			
Crime Prevention			
Active Neighborhood Watch groups	1,041	408	- 60.8 %
Number of Business Watch members	1 <i>,</i> 719	1 <i>,</i> 719	0 %
Crime prevention presentations	167	120	- 28.1 %
Media presentations	300	306	+ 2.0 %
Cases entered on crimestoppers.com	395	443	+ 12.1 %
EDUCATION & PERSONNEL			
Employee turnover	29	42	+ 44.8 %
Number of police applicant interviews	98	187	+ 90.8 %
Positions filled inside the department	34	49	+ 44.1 %
Police officers hired	6	23	+ 283 %
Police officer applicants	467	692	+ 48.2 %
Promotions	7	4	- 42.9 %
Non-commissioned	1	0	
Sergeant	5	3	
Captain	1	1	
Assistant Chief	0	0	

In 2013, the Crime Prevention Unit contacted Neighborhood Watch groups and found that many were no longer active. The sharp drop in the total groups for this year reflects that update.



	2012	2013	Difference
ELECTRONIC EVIDENCE UNIT			
Child pornography cases	43	37	- 13.9 %
Arrests	31	30	- 3.2 %
Forensic exams	274	340	+ 24.1 %
Subpoenas	91	94	+ 3.3 %
Search warrants	27	32	+ 18.5 %
Training sessions/presentations	13	16	+ 23.1 %
Federal prosecutions	11	9	- 18.2 %
EMERGENCY COMMUNICATIONS CENTER			
Law enforcement calls	340,965	341,409	+ 0.1 %
Fire and medical calls	23,132	22,947	- 0.8 %
Total	364,097	364,356	+ 0.1 %
FAMILY CRIMES UNIT			
Child abuse/neglect investigations	2,451	2,486	+ 1.4 %
Runaway reports, age 17 & under	1,537	1,499	-2.5 %
Domestic Violence			
Domestic assault reports	2,429	2,368	- 2.5 %
Protection order violation reports	172	213	+ 23.8 %
Protection order violation arrests	137	208	+ 51.8 %
Domestic disturbance calls	4,010	4,018	+ 0.2 %

		2012	2013	Difference
Forensi	C UNIT			
	Case requests received	2,439	2,155	- 11.6 %
	Case requests completed	2,593	2,244	- 13.4 %
	Ten print cards processed (arrest/applicant)	4,844	4,849	+ 0.1 %
	Latent prints searched in AFIS	1,156	1,078	- 6.7 %
	Latent prints identified	859	769	- 10.5 %
	AFIS hits, no suspect	161	156	- 3.1 %
	Non-AFIS identifications	698	613	- 12.2 %
	Questioned document cases	21	10	- 52.4 %
	Surveillance video enhancement requests	489	629	+ 28.6 %
	ATF weapons traced	131	120	- 8.4 %
Interna	l Affairs Unit			
	Formal complaints investigated	11 policità	13	+ 18.2 %
	Informal complaints investigated	361	340	- 5.8 %
	Informal inquiries received	30	25	- 16.7 %

Requests to enhance video surveillance footage have increased 346% in the past five years. In 2008, there were only 141 requests.

		2012	2013	Difference
MANAG	ement Services			
	Inspections conducted	23	6	- 73.9 %
	General orders reviewed	102	103	+ 1.0 %
	General orders rewritten	31	33	+ 6.4 %
	Accreditation standards reviewed	465	482	+ 3.6 %
	Planning			
	Major planning projects	25	31	+ 24.0 %
	Surveys conducted	16	11	- 31.3 %
	Information requests from outside agencies	117	236	+ 102 %
	Grants administered	13	9	- 30.1 %
Narco1	tics Unit			
	Cases investigated	560	476	- 15.0 %
	Felons arrested	471	462	- 1.9 %
	Misdemeanants arrested	301	264	- 12.3 %
	Est. street value of substances seized	\$631,527	\$1,955,136	+ 209 %
	Estimated property seized	\$89,331	\$374,914	+ 320 %
	Estimated total value seized	\$720,858	\$2,330,050	+ 223 %



	2012	2013	Difference
Polygraph Unit			
Polygraph tests conducted	27	36	+ 33.3 %
Employment related	23	21	- 8.7 %
Educational	2	4	+ 100 %
POLICE GARAGE			
Police fleet vehicles	258	257	- 0.4 %
Marked cars	145	145	0 %
Unmarked cars	56	56	0 %
Bikes	24	24	0 %
Dog vehicles	5	5	0 %
Garage vehicles	3	2	- 33.3 %
Support vehicles	13	13	0 %
Parking enforcement	4	4	0 %
Traffic enforcement	8	8	0 %
New vehicles purchased	34	27	- 20.6 %
Total miles driven	2,455,302	2,283,553	- 7.0 %
Total fuel used (gallons)	181,618	170,718	- 6.0 %
Gas mileage (mpg)	13.5	13.4	- 0.7 %
Total city vehicles maintained	299	299	0 %

Marked cruisers include Dodge Chargers, Chevy Impalas and Ford Crown Victorias, Tauruses, and Explorers. While our Public Safety Officers drive Ford Fusions.



	2012	2013	Difference
Property & Evidence Unit			
Cases received	38,309	35,744	- 6.7 %
Evidence	12,824	14,840	+ 15.7 %
Non-evidence	25,486	20,905	- 18.0 %
Cases released, sold, destroyed	26,567	37,825	+ 42.7 %
Vehicles received	1,640	1,301	- 20.7 %
Vehicles released or sold	1,644	1,307	- 20.5 %
Bicycles received	811	639	- 21.2 %
Bicycles released or sold	942	598	- 36.5 %
RECORDS UNIT			
Investigative reports processed	127,844	124,412	- 2.7 %
Accident reports processed	8,085	8,307	+ 2.4 %
Misdemeanor citations processed	22,197	21,058	- 5.1 %
Felony citations processed	2,671	2,977	+ 11.4 %
Supplemental reports/statements typed	5,301	4,213	- 20.5 %
Pawns entered	55,391	46,332	- 16.3 %
Taxis, peddlers and solicitor permits	451	392	- 13.1 %
Criminal history requests processed	4,067	4,339	+ 6.7 %

		2012	2013	Difference
TECHNI	cal Investigations Unit			
	Technical investigation cases	935	902	- 3.5 %
	Liquor & vice cases	191	352	+ 84.3 %
	Forgery cases investigated	570	563	- 1.2 %
	Forgery cases cleared	190	540	+ 184 %
	Fraud cases investigated	255	179	- 29.8 %
	Misdemeanor arrests	71	138	+ 94.4 %
	Felony arrests	164	321	+ 95.7 %
	Assists to outside agencies	1,619	1,984	+ 22.5 %
	Dollar loss investigated	\$ 7, 312 , 830	\$6,928,936	- 5.2 %
	Information reports	91	124	+ 36.3 %
	Presentations to the community	18	13	- 27.8 %
	Assists to LPD officers	1,836	2,062	+ 12.3 %
VICTIM	/Witness Unit			
	Total incidents eligible	8,205	7,257	- 9.6 %
	Victim services	37,733	30,721	- 18.6 %
	Average number of victim services	4.6	4.2	- 8.7 %
	Protection order assists	472	390	- 17.4 %
	Volunteer hours donated	263.25	57	- 78.3 %

As officers investigated residential burglaries in 2013, they found 30% or 339 homes were entered through an unlocked door or window. That total may actually be higher with 290 victims (26%) reporting the home was entered by unknown means.

	Date of Hire		Date of Hire		Date of Hire
CHIEF		SERGEANT		SERGEANT	
James Peschong	01-06-1975	Elgin Kuhlman	11-25-1968	Thomas Ward	09-08-1989
		James Breen	08-23-1971	Jeff Bucher	08-30-1990
ASSISTANT CHIEF		Gregory Sorensen	08-28-1973	Randall Clark	09-05-1991
Brian Jackson	09-03-1987	Michael Garnett	09-04-1973	Destry Jaeger	09-05-1991
		Mark Domangue	06-03-1974	David Munn	09-05-1991
CAPTAIN	04.17.1070	Edmund Sheridan	01-05-1976	Mark Unvert	09-05-1991
David Beggs	04-16-1969	Kenneth Koziol	01-05-1978		04-02-1992
Douglas Srb	08-27-1973	Thomas Towle	05-01-1981	Timothy Kennett	
Joy Citta	01-08-1979	Sandra Myers	12-17-1981	Luke Wilke	04-02-1992
Kim Koluch	06-25-1979	Samuel Santacroce	12-17-1981	William Koepke	06-25-1992
Genelle Moore	08-18-1982	Ann Heermann	08-18-1982	Kathleen Phillips	04-08-1993
James Davidsaver	09-04-1986	Jeri Roeder	08-15-1984	Todd Kocian	07-01-1993
Jonathan Sundermeier	09-04-1986	Todd Beam	09-05-1985	Chad Barrett	05-04-1995
Joseph Wright	09-04-1986	John Donahue	09-04-1986		12-11-1997
Anthony Butler	09-03-1987	Robert Farber	09-08-1989	Deanna Toupin	
Michael Woolman	09-03-1987	Todd Hruza	09-08-1989	Brian Agnew	06-18-1998
Martin Fehringer	09-08-1989	Teresa Hruza	09-08-1989	Jon Armstrong	06-18-1998
Danny Reitan	08-30-1990	Valerie Kinghorn	09-08-1989	Mayde McGuire	06-18-1998
Chris Peterson	09-05-1991	Mark Meyerson	09-08-1989	Michael Ripley	06-18-1998
Michon Morrow	12-11-1997	Grant Richards	09-08-1989	Tarrence Vernon	06-18-1998
Jason Stille	12-11-1997	Donald Scheinost	09-08-1989	John Walsh	12-10-1998

	Date of Hire		Date of Hire		Date of Hire
SERGEANT		Officer		Officer	
Craig Price	06-10-1999	Charles Marti	09-05-1985	Robert Smith	08-30-1990
Daren Reynolds	06-10-1999	Donald Fosler	02-10-1986	Michelle Poyer	11-26-1990
Steven Wiese	06-10-1999	David Domeier	09-04-1986	Nathan Flood	09-05-1991
Shannon Karl	05-11-2000	Kirk McAndrew	09-04-1986	Jeffrey Hahne	09-05-1991
Mark James	12-07-2000	Carla Cue	09-03-1987	Jennifer Hurley	09-05-1991
Duane Winkler	12-07-2000	Mary Lingelbach	09-03-1987	Robert Hurley	09-05-1991
Benjamin Miller	06-07-2001	Stephen Schellpeper	09-03-1987	Corey Weinmaster	09-05-1991
Ryan Witzel	06-07-2001	Todd Groves	08-31-1988	Jerome Blowers	06-25-1992
, Jason Goodwin	01-31-2002	David Hensel	08-31-1988	Michael Holm	06-25-1992
Ryan Dale	12-04-2003	Brian Hoefer	08-31-1988	Bonnie Roberts	09-1 <i>7-</i> 1992
,		Patrick Knopik	08-31-1988	Steven Niemeyer	12-1 <i>7-</i> 1992
OFFICER		Aaron Moore	08-31-1988	Brian Ward	04-08-1993
Scott Arnold	03-07-1974	Michael Schaaf	08-31-1988	Michael Pratt	07-01-1993
Gregory Sims	03-10-1975	Kevin Hinton	09-08-1989	Forrest Dalton	09-23-1993
Steven Standley	06-01-1975	Donald Hunt	09-08-1989	Tyler Dean	09-23-1993
Chris Laird	12-1 <i>7</i> -1981	Julie Pucket	09-08-1989	Bryon Pachunka	09-23-1993
Michael Martin	12-1 <i>7</i> -1981	Troy Cockle	08-30-1990	Court Cleland	10-11-1993
William Snoad	12-1 <i>7</i> -1981	Gregory Cody	08-30-1990	Chris Ehrhorn	12-27-1993
Clark Wittwer	12-17-1981	Russell Fosler	08-30-1990	John Brandl	04-21-1994
James Ashley	08-18-1982	John McGahan	08-30-1990	Robert Mangels	04-21-1994
Mark Fluitt	08-17-1983	Edward Simpson	08-30-1990	Stacy Pratt	04-21-1994
Mark Hom		·			

	Date of Hire		Date of Hire		Date of Hire
OFFICER		OFFICER		OFFICER	
Richard Fitch	06-29-1994	Mario Herrera	12-11-1997	Nate Hill	05-11-2000
Mario Robinson	06-29-1994	Krissa Knopik	12-11-1997	Melissa Ripley	05-11-2000
Launa Groves	05-04-1995	Cynthia Koenig-Warnke	12-11-1997	Matthew Stegman	05-11-2000
Chris Milisits	10-12-1995	Chad Staley	12-11-1997	Bradley Hulse	08-03-2000
Joseph Yindrick Jr.	10-12-1995	Matthew Tangen	12-11-1997	Troy Aksamit	12-07-2000
Todd Danson	09-05-1996	Steven Wherry	12-11-1997	Jason Brownell	12-07-2000
Timothy Abele	05-29-1997	Robert Brenner	06-18-1998	Chris Monico	12-07-2000
Jason Adams	05-29-1997	Benjamin Faz	06-18-1998	Chris Weber	12-07-2000
Shane Alesch	05-29-1997	Lynette Russell	06-18-1998	Keith White	12-07-2000
Chris Champoux	05-29-1997	Matt Voss	06-18-1998	Frank Foster	02-01-2001
Kathleen Flood	05-29-1997	Robert Ference	09-08-1998	Scott Wolf	02-01-2001
Matthew Franken	05-29-1997	Chilton Leedom	12-10-1998	Travis Amen	06-07-2001
Jeffrey Hillabrand	05-29-1997	Lance Maxwell	12-10-1998	Tom Domanski	06-07-2001
Shawn Kennett	05-29-1997	Kenneth Morrow	12-10-1998	Jeremy Wilhelm	06-07-2001
Michael Muff	05-29-1997	Cameron Cleland	03-22-1999	Chassidy Jackson	12-20-2001
Conan Schafer	05-29-1997	Chad Baehr	06-10-1999	Alan Pickering	12-20-2001
Thomas Stumbo	05-29-1997	Jonathan Kossow	12-09-1999	Megan Schreiner	12-20-2001
Jeffrey Urkevich	05-29-1997	Brock Wagner	12-09-1999	Jesse Hilger	01-31-2002
Michael Barry	12-11-1997	Timothy Cronin	05-11-2000	Ty Denney	06-06-2002
Kent Bauer	12-11-1997	Justin Darling	05-11-2000	David Moody	06-06-2002
Matthew Brodd	12-11-1997	Jason Hellmuth	05-11-2000	Robert Norton	06-06-2002

	Date of Hire		Date of Hire		Date of Hire
OFFICER		OFFICER		OFFICER	
Reed Pavelka	06-06-2002	David Koso	01-27-2005	Mark Kounovsky	05-31-2007
Erin Spilker	06-06-2002	Cassandra Nissen	06-02-2005	David Lopez	05-31-2007
James Quandt	06-05-2003	Jeffrey Sorensen	06-02-2005	Robert Martin	05-31-2007
Richard Roh	06-05-2003	Chad Hein	06-02-2005	Jeffery Jacobs	08-09-2007
Jarrod Wood	06-05-2003	Michael Wambold	07-28-2005	Tarvis Banks	12-13-2007
Jason Wesch	07-31-2003	Derek Dittman	07-28-2005	Jake Dilsaver	12-13-2007
Emily Noordhoek	12-04-2003	Alan Grell	12-01-2005	Sara Genoways	12-13-2007
Patrick Tucker	12-04-2003	Bradley Junker	12-01-2005	Derek Hose	12-13-2007
David Nelson	01-29-2004	Jon Rennerfeldt	01-26-2006	Chris Howard	12-13-2007
Brandon Day	06-03-2004	Nichole Loos	06-01-2006	Jennifer Mullendore	12-13-2007
Andrew Nichols	06-03-2004	Eric Messersmith	06-01-2006	Tyler Nitz	12-13-2007
Grant Powell	06-03-2004	Michael Schmidt	06-01-2006	Trevor Schmidt	12-13-2007
Andrew Ripley	06-03-2004	Chris Vigil	06-01-2006	Russell Schoenbeck	12-13-2007
Justin Roach	06-03-2004	Chris Vollmer	06-01-2006	Benjamin Seeman	12-13-2007
Curtis Wolbert	06-03-2004	Wendi Ground	11-30-2006	Brytten Sorgenfrei	12-13-2007
David Wunderlich	06-03-2004	Timothy Mika	11-30-2006	David Wiggins	12-13-2007
Rusty Lashley	07-29-2004	Scott Parker	11-30-2006	Joshua Atkinson	05-29-2008
Brian Golden	12-02-2004	Aaron Beasley	05-31-2007	Timothy Carmichael	05-29-2008
John Hudek	12-02-2004	Jorge Dimas	05-31-2007	Tyler Cooper	05-29-2008
Seth Petersen	12-02-2004	John Fencl	05-31-2007	Jay Denzin	05-29-2008
Shane Winterbauer	12-01-2005	Matthew Fisher	05-31-2007	Eric Dlouhy	11-27-2008

	Date of Hire		Date of Hire		Date of Hire
OFFICER		OFFICER		OFFICER	
Timothy Dolberg	11-27-2008	Phillip Tran	05-27-2010	John Winter	05-27-2010
Chris Eirich	11-27-2008	Jacob Wilkinson	05-29-2008	Jonna Conlon	12-23-2010
Chris Fields	05-28-2009	Andrew Vocasek	05-29-2008	Joseph Fisher	12-23-2010
Benjamin Kopsa	05-28-2009	Aaron Bergren	05-29-2008	Jared Hermes	12-23-2010
Matisha Nadgwick	05-28-2009	Lee Dahlgren	05-29-2008	Kyle Meyerson	12-23-2010
Lacey Reha	05-28-2009	Theodore George, Jr	05-29-2008	Matthew Schiefelbein	12-23-2010
Chris Schambe	05-28-2009	Maxwell Hubka	05-29-2008	Peter Lensing	02-18-2011
Robert Hallowell	05-28-2009	Nathan Kaiser	05-29-2008	Steven Berry	06-23-2011
Lane Johnson	05-28-2009	Jared McBride	05-29-2008	Luke Bonkiewicz	06-23-2011
Wendy Fisher	05-28-2009	Benjamin Pflanz	07-10-2008	Danuel Dufek	06-23-2011
Anthony Gratz	05-28-2009	Dustin Romshek	07-10-2008	Charity Hamm	06-23-2011
Michelle Jochum	08-20-2009	Joshua Fullerton	11-27-2008	Jon-Eric Meyer	06-23-2011
Dawn Moore	12-10-2009	Andrew Arnold	11-27-2008	Justin Stone	06-23-2011
Matthew Pulec	12-10-2009	Robert Engler	05-27-2010	Monica Tambke	06-23-2011
Ryan Duncan	12-10-2009	Justin Feldhaus	05-27-2010	Joshua Zarasvand	06-23-2011
Nolan Hauser	12-10-2009	Trent Petersen	05-27-2010	Stephen Redlin	09-29-2011
Tobias Hite	12-10-2009	Parker Rice	05-27-2010	Scott Jarecke	02-16-2012
Cole Jennings	12-10-2009	Craig Sanne	05-27-2010	Matthew Lesiak	02-16-2012
Shane Jensen	12-10-2009	Jefforey Schwartz	05-27-2010	Angela Morehouse	02-16-2012
Dustin Lind	12-10-2009	Kurt Scovill	05-27-2010	Joseph Villamonte	02-16-2012
Paul Luce	02-04-2010	Tu Tran	05-27-2010	Joseph Coleman	10-11-2012

	Date of Hire		Date of Hire		Date of Hire
OFFICER		OFFICER		SERVICE DESK SUPERVISOR	
Kiefer Hyland	10-11-2012	Tyler Lindstedt	12-05-2013	Staci Junker	05-25-2000
Jason Papke	10-11-2012	Mark Moore	12-05-2013		
Joshua Schaaf	10-11-2012	Anthony Perkins	12-05-2013	PUBLIC SERVICE SPECIALIST	
Austin Taylor	10-11-2012	Alessandra Welch	12-05-2013	David Goehring	10-27-1975
Jason Drager	06-20-2013	Patrick Wingfield	12-05-2013	Kathleen Burda	02-28-1982
Matthew Eliker	06-20-2013			Lucinda Davis	04-06-1992
Gregory Graham	06-20-2013	PUBLIC SERVICE OFFICER		Patrick Delaney	09-21-1998
Jared Grayson	06-20-2013	David Andreasen	05-24-1965	Christine Harmon	11-13-2001
Riley Hellings	06-20-2013	Steven Standley	06-01-1975	Mariah Elley	07-26-2004
Matthew Jacobsen	06-20-2013	Linda Ewoldt	10-16-1975	Bret Watkins	05-28-2009
Sara Khalil	06-20-2013	Brenda Miller	08-30-1976	Tracey Scissors-Domgard	06-08-2009
Kevin Meyer	06-20-2013	Debra Northcott	08-31-1976	Kassi Koerner	06-11-2009
Jonathan Sears	06-20-2013				
Quenton Smith	06-20-2013	AUDIO VISUAL TECHNICIAN		PROPERTY MANAGER	
Jessica Stake	06-20-2013	Jared Minary	12-07-2000	Pamela Fittje	05-28-1973
Sarah Williams	06-20-2013	,			
Aaron Peth	07-19-2013	PC SUPPORT SPECIALIST		Property/Evidence Technician	
Andrew Barksdale	12-05-2013	Jon Morris	01-13-1997	Dianne Campbell	10-06-1990
Andrew Gallagher	12-05-2013	Brian Johnson	07-20-2000	Toby Ryan	05-19-2000
· ·				Willard Cleckner	12-18-2002
Colton Hegge	12-05-2013	Riley Hamilton	12-09-2013		
Joseph Keiser	12-05-2013				

	Date of Hire		Date of Hire		Date of Hire
MAYOR'S ADMINISTRATIVE AIDE		Professional Worker		RECORDS TECHNICIAN	
Jon Carlson	03-13-2008	Sue Dempsey	11-14-2007	Zona Westfall	07-29-1993
	00 10 2000	Shauna Baird	01-29-2008	Amy Hurst	01-30-1995
EXECUTIVE SECRETARY		Monica Rigoni	04-09-2008	Cindy Yung	06-11-2001
Julia Mayer-Adams	09-06-2007	Paula Petersen	08-21-2008	Candace Popek	06-12-2001
•		Gail Daubendiek	12-07-2009	Shelly Anderson	03-25-2004
SENIOR OFFICE ASSISTANT		Nora Op	02-02-2012	Sulyn Medvin	09-08-2008
Karen Cates	04-16-1979	Carol Schroeder	03-01-2012	Aletta Drown	07-23-2009
Shelli Baldwin	06-20-2002	Lorraine Harre	10-19-2012	Tina Topil	12-17-2009
\\(\text{\CT}\\\\\\\\\\\\\\\\\\\\\\\\\\\\\\\\\\\		Lajean Duff	10-22-2012	Lucy Aguirre	07-01-2010
VICTIM/WITNESS MANAGER	03-20-1986	Julie Diller	12-02-2012	John Cusano	07-01-2010
Jo Anna Briggs 03-20-1966	00 20 1700	Chad Schmidt	12-27-2013	Julia Sorenson	07-19-2010
VICITM/WITNESS ASSISTANT				Mark Terry	05-24-2012
Kathleen Stevenson	06-27-1982	RECORDS TECHNICIAN		Roxane Weston	07-22-2012
Jody Brott	02-26-1991	Lavonne Hennessey	06-09-1976	Sabine Stanley	07-23-2012
	02-20-1771	Mona Spratlen	01-05-1977	Susan Hildreth	07-24-2012
RECORDS MANAGER		Velda Rademacher	07-08-1978	Marissa James	02-25-2013
Heather Baker	01-12-2006	Darla Cates	01-20-1981	Rachel Verbeek	05-28-2013
		Paula Volkmer	10-04-1982	Amanda Modlin	09-16-2013
RECORDS SUPERVISOR		Janet O'Neal	06-25-1990	June Nelson	09-17-2013
Cynthia Burmeister	03-06-1981	Janet Bock	11-25-1991	Anne Mohr	09-18-2013
Dodi Warne	07-12-1981	Barbara Nelsen	04-01-1993	Francisca Beltran	11-07-2013
Jacqueline Butler	11-07-1989				
Samantha Taylor	07-25-2007				

	Date of Hire		Date of Hire		Date of Hire
SYSTEMS SUPERVISOR		ID LAB MANAGER		FLEET MANAGER	
Clair Lindquist	07-29-1968	Erin Sims	08-18-1982	Patrick Wenzl	01-20-1994
Joshua Meyer	09-12-2013				
		ID LAB SPECIALIST		GARAGE SUPERVISOR	
SYSTEMS SPECIALIST II		Robert Citta	06-16-1975	Jason Burcham	07-28-2005
Jacqueline Pfeifle	05-06-1982	James Betts	05-01-2013		
				STORES CLERK II	
OFFICE SPECIALIST		ID Lab Technician		Teresa Hammond	10-22-1980
Marcia Gates	10-08-1983	David Sobotka	12-13-2007	Timothy Panko	08-19-2002
		Angela Adle	09-12-2013		
CRIME ANALYSIS MANAGER				AUTO SERVICE WORKER	
Andrew Dasher	11-22-2010	ADMINISTRATIVE OFFICER		David Chapman II	08-21-2000
		Michele Selvage	03-06-2001	Paul Sitzman	02-13-2006
CRIME ANALYST				Louis Bialas	02-14-2011
Charlene Estes	03-07-1982	ACCOUNTING CLERK III			
		Rhonda Ihrie	05-16-1979	AUTO MECHANIC	
Crime Analyst Technician		Beth Kohl	10-03-1988	David Mizell	08-26-1983
Collene Chloupek	04-16-1979			Russell Widdowson	07-27-1985
Deborah Moffitt	07-17-1980	ACCOUNTING CLERK II		Jonathan Saltzman	02-01-1999
Marie Mathine	10-26-1998	Tracy Gillam	08-25-2008	William Thadan	10-15-2001
				Doug Shepherd	08-04-2004
				Patrick Kohout	12-08-2011
				Aaron Loos	11-15-2012

	Date of Hire		Date of Hire		Date of Hire
Communications Coordinator		DISPATCHER II		DISPATCHER I	
Julie Righter	08-12-1975	Linda Flaherty	06-26-1986	Leslie Novak	05-28-2009
		Gregg Witfoth	05-24-1993	Amy Meier	11-19-2009
DISPATCH SUPERVISOR		Matthew Buser	11-14-1994	Jamie Russell	06-14-2010
Linda Thurber	06-24-1976	Lisa Pachunka	09-15-1997	Justin Cerra	10-04-2010
Mark Murphy	03-08-1989	Cary Steele	05-27-1999	April Tucker	10-04-2010
Megan Ellis	10-24-2005	Steven Phillips	10-18-2001	Lisa Brown	03-25-2011
Brent Molthan	09-17-2007	Brenda Roby	10-18-2001	Maricki Rotert	09-12-2011
		Jodi Standley	10-18-2001	Rebecca Higby	01-09-2012
911 ADMIN		Jaime Johnson	03-18-2002	Jessica Johnson	01-09-2012
Sharon Codr	08-01-1991	Lori Janovy	09-30-2002	Jeremiah McDowell	01-09-2012
Kevin Campbell	09-04-2003	Rebecca Lyons	09-30-2002	John Re	01-09-2012
Lindsay Scheer	07-11-2005	David Rood	09-30-2002	Paige Eastman	05-29-2012
Bruce Wigodsky	11-13-2007	Troy Cordle	03-17-2003	Tyrell Eichele	08-06-2012
		Bryan Kelly	03-17-2003	Kelsie Schumacher	08-06-2012
RADIO SYSTEM SUPERVISOR		Kari Byers	10-24-2005	Danelle Oliver	01-20-2013
Raymond Ryan	04-08-1991	Jennifer McLaughlin	10-20-2008	Alison Young	04-01-2013
				Adam Turner	04-22-2013
RADIO SYSTEM SPECIALIST		911 TECH		Alan Gonzalez Aparicio	09-03-2013
Peter Crawford	10-04-1993	Kelly Davila	03-13-1989	Taylor Schreiter	09-03-2013
Gregory Jacobsen	06-04-2001	Tara Garza	10-21-2002	Shasta Starkey	09-03-2013
Mark Bartak	09-26-2011			Mindy Streeter	09-03-2013
Clint Kaspar	09-26-2011			Thomas Thornton	09-03-2013

RETIREMENTS & PROMOTIONS

J	FT	ΙĐ	A.	NI	ΙТ!	c

Dates of Service

Sharon Yockers	12-01-1980	to	05-22-2013
Charles Marti	09-05-1985	to	05-22-2013
David Andreasen	05-24-1965	to	05-31-2013
Paula Volkmer	10-04-1982	to	07-31-2013
Joseph Wright	09-04-1986	to	09-06-2013
Mark Domangue	06-03-1974	to	10-11-2013
William Snoad	12-17-1981	to	11-13-2013
Kathleen Burda	02-28-1982	to	11-17-2013

PROMOTIONS

Todd Kocian	promoted to sergeant	06-20-2013
Brad Junker	promoted to sergeant	08-22-2013
Donald Scheinost	promoted to captain	10-10-2013
Jonathan Kossow	promoted to sergeant	10-10-2013